LANE COVE CRICKET CLUB INC.

INAUGURATED 1893 INCORPORATED 1997



SEASON 2006/2007

114TH ANNUAL REPORT AND STATEMENT OF FINANCIAL POSITION

"THE TWO BLUES"

LANE COVE CRICKET CLUB INC.

OFFICE BEARERS 2006/07

PATRON: Member for Lane Cove

Mr Anthony Roberts, MP

PRESIDENT: John Lloyd

VICE-PRESIDENTS:

H. Anderson R. R. Frazer A. Irwin T. Beattie A. French M. Mitchell P. Bullock C. Granger E. Petrie I. Chalmers I. Green I. Russell T. Cunningham M. Hallman G. Schaper N. Dettmann A. Harris J. Sharp J.H. Dettmann D. Harris D. Treweek I. Fairall M. Holmes P. Watkins S. Flynn J. Hill C. Williams

L. Frankish B. Hood

Honorary Secretary: James Harpham

Honorary Treasurer: Chris Granger

Management Committee: Gerard Boyle, Alexander Dodds, Stuart Myers, James Hinton,

Matt Mackenzie, Trent Willoughby, Tom Holt

Chairman of Selectors: James Hinton

Honorary Auditor: B.A. Scott

Life Members: B.A. Scott, K. Best, J. French, J. Lloyd,

J. Hayes, P. Fellows

VALE: Dick Pym Snr

The Lane Cove Cricket Club family was saddened by the passing of a favourite son Dick Pym senior. Dick was one of our most valued ex-players, life member and one of the greatest bowlers to ever represent Lane Cove. He finished with 420 wickets at an average of 14.52 and holds the record for the best match figures in Lane Cove history with 14-38. For those who were in the dressing room after the second grade grand final last year, Dick was the elderly gentleman with the huge grin who was thrilled at hearing the Lane Cove song after witnessing the premiership win. His two sons Richard junior and John still play for Lane Cove Masters and we send them and the entire Pym family our deepest condolences.

Vale Dick Pym senior

PRESIDENT'S REPORT 2006/2007

It is with great pleasure that I present to you a report of our season 2006/07. The season overall was a success, both on and off the field, socially and competitively.

Firstly the club fielded a total of 13 junior teams (5 in the under 9 age group) as well as our JTS (junior training squad), which had 25 beginners each Saturday morning at Kingsford-Smith Oval. Many thanks go to all the parents who assisted during the year, giving the potential Bradmans/Pontings a chance, especially the coaches/managers and scorers every week.

The senior club fielded a total of 8 teams across 3 competitions, with 1st – 4th grade and U24s in the Shires competition, 5th grade in the Metro cup competition and 2 masters (over 40yo) teams. Congratulations to our U24's team on finally achieving success after 5 years of minor premierships, as well to our 3rd graders on a 1 wicket loss in their grand final, 1st grade making the semis and both masters sides on their solid season. The greatest achievement however was in the club championship where Lane Cove achieved our highest ranking (3rd) since 1969-70 when we finished 1st. My thanks to all the captains for their efforts during the year in achieving these results, as well as maintaing Lane Cove's reputation as a tough but fair club on the field. Lane Cove has not had a player reported for conduct reasons for nearly a decade now. I do not normally mention personal achievements, but feel I must congratulate Brian Scott on his induction into the "Legend's of Shires", joining Poppa Hollander.

Many thanks must go to the committee this season that have given the club the chance to achieve these results. A special mention to Gerard Boyle who took the clubman of the year award for his excellent work as assistant secretary, and 3rd grade skipper.

The Lane Cove Council must be thanked for their continued improvement of the on field facilities. Brian Dempsey, John Korol and Steve Donaldson provided excellent cricket wickets at Tantallon and Kingsford-Smith. John ran a close 2nd in the ground of the year rankings at Tantallon, and Steve improved the Kingsford-Smith wicket markedly once he began work down there. The quality of our playing surfaces no doubt had a huge bearing on our overall success this season, and I do thank all those involved for their efforts here.

Our club has been privileged over the past 3 seasons to have been sponsored by Holgates Real Estate in Lane Cove, my thanks to David and Tim Holgate, who have always been willing to help. Our 2 over 40s played each other in the Radford Challenge for the 1st time this year, with David and Tim presenting the trophy with around 80 players / spectators / children in attendance.

The club has also received a great deal of help from Proactive Graphics who have kindly printed this report for us. Many thanks to Michael Sherman and his team for their help.

The club also successfully negotiated our 1st season of sponsorship at the Longueville Sporting Club, where many post match discussions were held well into the night. Thanks to Andrew and the staff for all their help there. Also, my thanks must go to Kevin McBride and the board for their great support of sport in the area in providing such a family friendly environment for all our cricketers to enjoy, regardless of their age groups.

John Lloyd President

TREASURER'S REPORT 2006/2007

The most pleasing aspect of the year's financial results is that the surpluses that we have accrued in recent years have meant that we could further invest in assets to benefit the cricket club. Following on from the investment in site screens for Tantallon Oval last year, this year the club invested another \$12,576 in assets and facilities, including a new set of covers and 10 new kits for our junior teams.

Having said that, our surplus this year dropped significantly from \$14,543 in the previous year to \$6,565 this year. The reason for this is the increase in ground fees of \$7,559 paid to Lane Cove Council. Whilst the Council's charges have increased, the main reason for the increase is that, for insurance purposes and to ensure our continuing tenancy, the Committee had to ensure that our grounds were booked whenever in use. This extended to all junior training sessions and also earlier starts for the ground bookings to account for early starts due to rain delays and one day games.

As we can expect this cost structure to extend into the future, and as we would like to continue to accrue surpluses so that we can continue to invest in our future, we will need to manage finances carefully in the coming seasons. It appears that we have some scope to increase fees, particularly in the juniors, however we need to remain on par with our competitor clubs. We have scope to increase sponsorship, and we will need to manage costs carefully.

I would like to thank our sponsors, Longueville Sporting Club and Holgate First National Real Estate, for their support. It was pleasing to see our sponsorship revenue grow this year. I would also like to thank Brian Scott, Brendan Hood and T.Beattie for donations this year. Also further thanks to Brendan Hood for administrating this year's raffle, and Gerard Boyle and Geof Sundstrom who helped with Fantasy League collections. Finally thanks to Brian Scott for acting as our Hon. Auditor

Chris Granger Treasurer

LANE COVE CRICKET CLUB INC. STATEMENT OF FINANCIAL PERFORMANCE

For the year ended 30 April 2007

INCOME	2007	2006
Fees	44,789	41,163
NSWCA Grant	8,000	8,000
Donations	450	500
Sponsorship	7,500	3,050
Social Income	4,805	4,570
JTS Coaching	2,100	2,990
Clothing & Merchandise	140	835
Raffle	1,658	0
Fantasy League	1,580	1,620
Miscellaneous Income	0	1,780
	71,021	64,508
EXPENSES		
Clothing & Merchandise	7,393	9,871
Depreciation	5,418	2,229
Equipment and Balls	13,199	11,968
Fantasy League	1,120	1,020
Ground Fees	15,618	8,059
Miscellaneous Expenses	3,152	1,642
Score Books	275	0
Social Expenses	6,175	5,584
Statistics software	553	275
Team registrations	4,596	3,725
Training Costs	4,351	4,089
Trophies	2,537	1,673
Umpires	370	0
TOTAL EXPENSES	64,757	50,134
Interest revenue	300	169
PROFIT	6,565	14,543

LANE COVE CRICKET CLUB INC. STATEMENT OF FINANCIAL POSITION

As at 30 April 2007

r	2007	2006
ASSETS CURRENT ASSETS		
Seniors Bank Account	20,102	20,048
Juniors Bank Account	25,339	20,764
Term Deposit - Hiddleston Shield	2,335	2,335
Total Cash at Bank	47,776	43,147
Debtors	5,547	1,617
TOTAL CURRENT ASSETS	53,323	44,764
NON-CURRENT ASSETS		
Equipment - at Cost	37,027	24,451
Accumulated Depreciation	-14,537	-9,119
	22,490	15,332
Rollers and Furniture - at Valuation	800	800
TOTAL EQUIPMENT	23,290	16,132
TOTAL ASSETS	76,614	60,896
LIABILITIES		
Creditors	9,152	0
TOTAL LIABILITIES	9,152	0
NET ASSETS	67,461	60,896
EQUITY		
EQUIT		
Retained Earnings	60,896	46,353
Current Year Retained Earnings	6,565	14,543
	67,461	60,896

LANE COVE SENIOR CRICKET CLUB STATEMENT OF FINANCIAL PERFORMANCE

For the year ended 30 April 2007

INCOME	2007	2006
Senior Fees	20,483	20,328
NSWCA Grant	8,000	8,000
Masters fees	3,786	5,535
Donations	450	500
Sponsorship	7,500	3,050
Social Income	4,805	4,570
JTS Coaching	2,100	2,990
Clothing & Merchandise	140	835
Raffle	1,658	0
Fantasy League	1,580	1,620
Miscellaneous Income	0	1,780
	50,501	49,208
EXPENSES		
Clothing & Merchandise	5,390	6,963
Depreciation	3,918	2,229
Equipment and Balls	7,774	5,951
Fantasy League	1,120	1,020
Ground Fees	12,303	8,059
Miscellaneous Expenses	2,836	1,202
Score Books	275	0
Social Expenses	6,175	5,584
Statistics software	300	275
Team registrations	200	1,075
Training Costs	4,232	3,944
Trophies	856	779
Umpires	370	0
TOTAL EXPENSES	45,749	37,080
Interest revenue	153	43
PROFIT	4,906	12,171

LANE COVE JUNIOR CRICKET CLUB STATEMENT OF FINANCIAL PERFORMANCE

For the year ended 30 April 2007

INCOME	2007	2006
Junior Fees	20,520	15,300
TOTAL INCOME	20,520	15,300
EXPENSES		
Clothing & Merchandise	2,003	2,908
Depreciation	1,500	0
Equipment & Balls	5,425	6,017
Ground Fees	3,315	0
Miscellaneous Expenses	316	440
Statistics Software	253	0
Team Registrations	4,396	2,650
Training costs	119	145
Trophies	1,681	894
TOTAL EXPENSES	19,008	13,054
Interest	147	126
PROFIT	1,659	2,372

Accounting Methods Note

The accruals method of accounting has been adopted. Accruals accounting recognizes income and expenses in the period in which they occur.

We have examined the records of the Lane Cove Cricket Club Inc. and certify that in our opinion the above statements correctly set out the financial position and performance of the Lane Cove Cricket club.

J.Lloyd B.A. Scott CA C.Granger CA

Hon. President Hon. Auditor Hon. Treasurer

SEASON 2006/07 SENIOR CLUB REPORTS

First Grade Report:

After finishing the 2005/06 season only one win away from a Grand Final appearance – the goal this season was to go one step better. Unfortunately it wasn't to be and for the second consecutive season Lane Cove was knocked out in the semi-finals.

The season got off to an exciting start against the Students from Macquarie University. Chasing a modest total of 195, the Coves stumbled their way to a one wicket victory. This close escape was followed up by arguably our worst performance of the season against a very strong Souths team. Although the conditions didn't do us any favours we got rolled for 169 chasing an impressive total of 331.

From that point on we played some fantastic cricket. We won 6 matches on the trot with wins over, North West Sydney, Lindfield, Georges River, Auburn, Pennant Hills and Roseville, with the most impressive win of the season over eventual Grand Finalists Pennant Hills. In an aggressive dominant team effort, Lane Cove put on 277, Cam McKay top scoring with 81, then proceeded to bowl out Pennant Hills for 61 – with Tom Holt doing the damage, claiming 5 wickets.

In the run home to the semi's, we won three and lost two before eventually finishing the regular season in third position. In the qualifying final we were blown away by a red-hot Strathfield who were too good on the day. Luckily other results went our way and we had faced off against our arch rivals Pennant Hills in the semi-final. We didn't get off to the ideal start with Phil Brett deciding to shoulder arms to the very first ball of the match which resulted in his middle stump being rattled half way up. In was an up and down innings where we finally managed to scrape together 236 with McKay, Armstrong, Naughton and Davidson contributing significantly. 236 was definitely defendable and we were quite confident that our bowling attack could take us to our first 1st grade grand final appearance since John Lloyd's last female encounter.

At 3 for 60 Lane Cove were right on top ... however our inability to take 2 or 3 crucial catches proved to be our downfall and Pennant Hills passed the required total for the loss of 6 wickets.

It was another very enjoyable year and there were some stand-out performances. Phil Brett's batting at the top of the order (in partnership with Rob Huxley) was one of the great success stories of the season. Fulfilling such a critical role that for seasons nobody was able to achieve – he consistently laid a solid platform that our middle order was able to work from. We scored over 200 on six occasions this year – which hasn't been done for a long time. Phil finished the season with 494 runs and took out the batsman of the year award.

Matt MacKenzie had another good season scoring 411 runs and taking 22 wickets. Matty bowled better this season than he has ever for Lane Cove and deserved to finish with more wickets than he did.

Richo, after a slow start to the season, finished off strongly, winning the bowler of the year award with 33 wickets with Holty 23 and Bates 22 providing good support.

Davo was another highlight this season. With his unpredictable leg-breaks returning 29 wickets at a strike rate of 27 – it was good to see him find some form with the bat late in the season also.

Keeper Timmy Naughton – playing his first season of first grade – performed brilliantly behind the stumps. Despite dropping Richard Chee Quee on zero, Timmy really did handle everything that was thrown his way. He finished the season with 34 dismissals!

Congratulations also to Scotty Rickard, Tom Armstrong and Alex Dodds who made their 1st grade debuts this season. We look forward to watching both players contributing to Lane Cove for years to come.

Thanks also to James Hinton whose season was dogged by injury but stepped in as captain when I was unavailable and did a great job.

Bring on next year!

Brett Richardson 1st Grade Person



First Grade – 2006/2007 at a glance

RD HOME TEAM v AWAY TEAM

1 Macquarie University **195** L Hanna 58 K Mahony 47 M Mackenzie 4/29 T Holt 3/52

Lane Cove 9/196 M Mackenzie 46 R Huxley 43 P Brett 30 P Rai (Prashant) 4/70 B Rounds 3/46

2 South Sydney 4/331

def

Lane Cove 169 M Mackenzie 70 D Naughton 62 and 1/22

3 North West Sydney Hurricanes **203** D Duroux 63 S Milnes 48 T Harris 40 I Davidson 6/62

def by

Lane Cove 4/204 R Huxley 73 P Brett 46 M Mackenzie 32* J Hinton 31

4 Lane Cove 8/253(cc) P Brett 51 S Rickard 45 D Naughton 37 J Hinton 30

def

Lindfield 161 E Hamman 46 M Mackenzie 4/45

5 Georges River **70** I Davidson 4/19

and 273 A Julian 62 M Rizk 54 SC Aley 48 SM Mantle 32 I Davidson 6/111

def by

Lane Cove 3/172(dec) J Hinton 62 M Mackenzie 56*

and 1/125 D Naughton 100*

6 Lane Cove 8/173 P Brett 52* S Cook 4/66

def

Auburn Eagles 166 CA Watson 93 T Holt 5/60 J Bates 4/33

7 Pennant Hills 61 T Holt 5/28

def by

Lane Cove 277 C McKay 81 J Hinton 43 P Brett 39 C Smith 4/58 A McCaffrey 3/55

8 Lane Cove

262 D Naughton 71 J Hinton 56 M Mackenzie 47 P Brett 39

def

Roseville 47 J Bates 3/6 B Richardson 3/12

and 4/209 B Richardson 3/40

9 Lane Cove 110 D Naughton 37

def by

Burwood Briars 144 B Richardson 4/35

and 8/180 B Richardson 3/46

10 Warringah 143 D Naughton 4/29 B Richardson 3/30

def by

Lane Cove 7/144 D Naughton 51

11 Southern Districts **152** M Said 61 D Naughton 4/19 I Davidson 3/42 and **98** J Bates 3/16 B Richardson 3/33

def by

Lane Cove 2/153(dec) P Brett 72* R Huxley 38

and 1/100 P Brett 56*

12 **Lane Cove 175** P Brett 52 D Naughton 36 C McKay 33 G Sheen 5/28 and **78** G Sheen 3/13 R Luc 3/31

def by

Strathfield **2/187(dec)** G Sheen 103* D Gibbons 72 and **1/70** D Gibbons 42*

13 Lane Cove 7/212(cc) S Rickard 60 I Davidson 33*

def

Epping **166** M Mackenzie 3/26 I Davidson 3/51

QF **Lane Cove 87** R Luc 4/32 S Day 3/17 and **4/56** R Younan 3/44

def by

Strathfield 147 M Mackenzie 3/30

SF Pennant Hills 6/242 A McCaffrey 92 D Camash 46

def

Lane Cove 236 T Armstrong 62 C McKay 46 D Naughton 45 I Davidson 33* W Aplin 5/71

First Grade – Batting

		<u>lnn</u>	<u>NO</u>	<u>100</u>	<u>50</u>	<u>Duck</u>	H/S	Runs	<u>Ave</u>	<u>Catch</u>	<u>Stump</u>
Р	Brett	19	3	0	5	2	72*	494	30.88	11	0
D	Naughton	17	3	1	3	1	100*	487	34.79	11	0
M	Mackenzie	17	4	0	2	1	70	411	31.62	7	0
С	McKay	13	1	0	1	0	81	283	23.58	0	0
R	Huxley	15	2	0	1	2	73	271	20.85	3	0
J	Hinton	10	1	0	2	0	62	248	27.56	5	0
S	Rickard	12	1	0	1	2	60	155	14.09	2	0
Т	Holt	13	4	0	0	3	29*	125	13.89	11	0
I	Davidson	13	4	0	0	3	33*	124	13.78	7	0
J	Bates	11	1	0	0	1	17	109	10.90	2	0
Т	Armstrong	4	0	0	1	0	62	77	19.25	4	0
Т	Naughton	11	5	0	0	1	20*	74	12.33	28 wk	6
M	Stone	2	0	0	0	0	25	26	13.00	1	0
Α	Harris	1	0	0	0	0	25	25	25.00	0	0
В	Richardson	9	4	0	0	2	7	19	3.80	4	0
Α	Dodds	1	1	0	0	0	7*	7	N/A	0	0
R	Higgins	1	0	0	0	0	6	6	6.00	2	0
Р	Mallyon	0								0	0

Best	Partnersnips	
1	124 v Pennant Hills	C.McKay (81), P.Brett (39)
2	68 v Lindfield	P.Brett (51), J.Hinton (30)
3	98 v Pennant Hills (SF)	C.McKay (46), T.Armstrong (62)
4	134 v South Sydney	M.Mackenzie (70), D.Naughton (62)
5	86 v Roseville	D.Naughton (71), J.Hinton (56)
6	75 v Epping	S.Rickard (60), M.Stone (25)
7	60 v Pennant Hills	D.Naughton (45), I.Davidson (33*)
8	40 v Burwood	D.Naughton (37), I.Davidson (14)
9	49 v Roseville	J.Hinton (56), T.Naughton (20*)
10	15 v Pennant Hills (SF)	I.Davidson (33*), B.Richardson (4)

First Grade – Bowling

		<u>O</u>	<u>M</u>	<u>Runs</u>	<u>Wickets</u>	<u>5 w l</u>	<u>10 w M</u>	<u>Ave</u>	<u>Best</u>	<u>Strike</u>	<u>Econ</u>
В	Richardson	209	42	613	33	0	0	18.58	4/35	38.00	2.93
ı	Davidson	130.2	13	606	29	2	1	20.90	6/62	26.97	4.65
Τ	Holt	166	37	532	23	2	0	23.13	5/28	43.30	3.20
J	Bates	147	47	349	22	0	0	15.86	4/33	40.09	2.37
M	Mackenzie	172	38	531	22	0	0	24.14	4/29	46.91	3.09
D	Naughton	57.5	13	173	18	0	0	9.61	4/19	19.28	2.99
S	Rickard	58.4	12	206	5	0	0	41.20	2/4	70.40	3.51
Ρ	Mallyon	17	1	57	3	0	0	19.00	2/24	34.00	3.35
R	Huxley	18	2	68	3	0	0	22.67	2/10	36.00	3.78
Α	Dodds	5	2	25	0	0	0	N/A	N/A	N/A	5.00

Second Grade Report:

2nd Grade endured a frustrating season this year which was reflected with our results and in not making the finals. We played fantastic cricket, in patches, bowled superbly, in patches, caught well, in patches, and even batted well, in patches. We just couldn't seem to string enough good patches together to build the momentum we looked so hard for. So often we would put ourselves in good positions only to throw it away with a bad hour at a crucial stage or we would dig ourselves out of a whole and get back in the game only to then gift the opposition a few crucial cheap runs or wickets when the game was there to be won.

Our batting, in particular was poor. We failed to chase 120 v Warringah and consistantly put ourselves under pressure by losing regular wickets to poor shots.

Not to be outdone, our bowling struggled at times, particularly at Lindfield who passed our 196 one down in the thirtieth over.

As I said, we did, at times, play wonderful cricket, just not often enough and I would probably agree that 7th on the table is a fair indication of how we went.

There were, though, any number of highlights from an individual perspective. Rohan Higgins getting a wicket was not one of them, nor was watching the pair of Langtry and Mallyon opening the batting and nor was watching Robbo have a Southern Districts batsman adjudged LBW to a ball which hit him in the back on the full.

A couple of players I would like to single out, however.

When I first saw Alex Maxwell keep he had been selected based on the recommendation of astute cricketing judge Chris Granger. After the day's play I rang Stipey and congratulated him on one of the great practical jokes of the modern era. Undaunted by my criticisms, Alex improved out of sight and soon become a very capable gloveman and one of the first picked each week. His 14 catches and 4 stumpings don't do justice to the improvement in his keeping but he was safe as houses, made few mistakes took a couple of very, very good grabs.

On to our batting line up and at times I think it would be fair to say I've seen more runs in a stocking. Hig, Tom Armstrong, Fatty Fatcott and My Good Self all got starts often enough but failed to go on with it. Our best batsman this year, comfortably, was Cam McKay, who, after a string of moderate scores, got it all right against Georges River with 114no before being promoted to 1st Grade where he batted consistently all season.

Our best player, though, who won us games and kept us in games and annoyed people and heckled people and gave me grief but who bowled his heart out each week was Shane Hunter. Shane was by so far the best bowler in the 2nd Grade competition this year that it was amazing to watch. His spell against Pennant Hills where he took 5 for 18 including 4 for 1 in two overs was breathtaking. Shane finished the year with 39 wickets at 16 and consistently took wickets when we needed them and got good batsman out. Did I mention he won us the game at Auburn with the bat as well?

Shane was ably supported in the bowling department by Sneaky Pete who returned 32 at 15 after his return from the Old Dart where he may have gotten a little used to the cheating Duke balls and Alex Dodds with 14 at 18.

A couple of quick thank yous.

To all the lads who played with us this year, many thanks. We consistently played the game to win and we fought hard but still managed to strike the balance and find a bit of humour with the opposition and each other. You were a pleasure to captain.

To Porky and the committee, particularly Jints and the other captains, many thanks.

Finally, to the brides and girlfriends, mistresses, partners, spouses etc thank you for lending us your man friend every Saturday, although I suspect you enjoyed stealing his credit card and going shopping once a week.

Stuart Myers 2nd Grade Captain



Second Grade – 2006/2007 at a glance

RD HOME TEAM v AWAY TEAM

1 Lane Cove 9/216 A Dodds 63 A Maxwell 48 S Reddy 32 B Taylor 4/49

def by

Macquarie University 249 P Saliba 116 B McNee 49 S Myers 5/27

2 Lane Cove 110 C McKay 34

def by

South Sydney 195 P Mallyon 5/42

3 Lane Cove 8/293(dec) R Higgins 87 S Myers 64* JD Harpham 39 C Indrele 3/53

drew

North West Sydney Hurricanes 6/113 J Kane 49* A Koleda 35 S Hunter 4/23

4 Lindfield 2/199 A Gailey 102 O Williams 53*

def

Lane Cove 196 A Southcott 69 S Dunn 31 M Brooker 4/45 M Butt 3/27

5 Lane Cove 1/189(dec) C McKay 114* T Armstrong 51*

and 2/124 T Armstrong 41*

def

Georges River **174** L Aggett 50 M Mack 33 N Dean 31* S Hunter 4/46 and **138** D Milgate 43 M Mack 35 S Hunter 4/24 C Bezer 3/19 P Mallyon 3/44

6 Auburn Eagles **136** T Affleck 31 S Hunter 4/57 A Dodds 3/36

and 4/117 R Barbon 39* C O'Neill 31

def by

Lane Cove 138 S Hunter 39 PE van Niekerk 4/32

7 Lane Cove 113 R Higgins 35 B Wilson 3/35

and **97** R Gailey 4/35 B Wilson 3/40

def by

Pennant Hills 5/171(dec) A Mayes 103*

and 6/42 S Hunter 5/18

8 Roseville 108 C Camarsh 6/39

and 2/54

def by

Lane Cove 6/277(dec) S Myers 77 M Stone 52 A Southcott 32 S Hunter 32*

9 Burwood Briars 9/356(dec) P Mallyon 3/67

def

Lane Cove 121 A Dodds 50

10 Lane Cove 96

def by

Warringah 120 A Dodds 4/10

11 Lane Cove 2/134(dec) A Southcott 39 S Rickard 36* P Langtry 33* and 0/5

def

Southern Districts **81** G Squibb 32 P Mallyon 5/43 C Robertson 3/17 and **57** C Robertson 4/18 P Mallyon 4/29

12 Strathfield 165 DR Spears 55 S Hunter 4/34 P Mallyon 3/54

def by

Lane Cove 5/189 M Stone 58 S Rowe 57*

13 Epping **174**

def by

Lane Cove 7/175 S Reddy 52 S Myers 40

Second Grade – Batting


		<u>Inn</u>	<u>NO</u>	<u>100</u>	<u>50</u>	<u>Ducks</u>	H/S	Runs	<u>Ave</u>	<u>Catch</u>	<u>Stump</u>
S	Myers	12	2	0	2	2	77	272	27.20	9	0
R	Higgins	13	0	0	1	3	87	237	18.23	6	0
С	McKay	5	1	1	0	0	114*	209	52.25	1	0
Α	Southcott	11	0	0	1	0	69	192	17.45	6	0
Т	Armstrong	9	2	0	1	0	51*	178	25.43	2	0
Α	Dodds	8	3	0	2	1	63	168	33.60	3	0
S	Hunter	11	1	0	0	1	39	166	16.60	2	0
Α	Maxwell	11	2	0	0	2	48	140	15.56	9 wk	4
M	Stone	6	0	0	2	2	58	123	20.50	1	0
S	Reddy	4	0	0	1	0	52	107	26.75	3 / 2 wk	2
JD	Harpham	8	1	0	0	3	39	100	14.29	2	0
S	Rowe	2	1	0	1	0	57*	67	67.00	1	0
S	Dunn	6	1	0	0	1	31	60	12.00	2	0
S	Rickard	3	1	0	0	0	36*	59	29.50	1	0
С	Camarsh	5	0	0	0	1	29	44	8.80	2	0
Р	Langtry	2	1	0	0	0	33*	38	38.00	0	0
Р	Mallyon	7	4	0	0	0	4	15	5.00	2	0
J	Lloyd	1	0	0	0	0	12	12	12.00	0	0
M	Dean	2	1	0	0	0	8	10	10.00	2	0
С	Bezer	4	2	0	0	1	6*	7	3.50	0	0
Т	Holt	1	0	0	0	0	6	6	6.00	0	0
S	Manley	1	0	0	0	0	5	5	5.00	1	0
L	Higgins	1	0	0	0	0	3	3	3.00	1	0
M	Barry	2	1	0	0	1	1*	1	1.00	1	0
С	Robertson	0								0	0
С	Whitney	0								2	0

Best Partnerships

1	59 v Southern Districts	A.Southcott (39), P.Langtry (33*)
2	164* v Georges River	C.McKay (114*), T.Armstrong (51*)
3	53* v Southern Districts	P.Langtry (33*), S.Rickard (36*)
4	115 v NWS Hurricanes	R.Higgins (87), JD.Harpham (39)
5	45 v Pennant Hills	R.Higgins (35), A.Maxwell (9)
6	32 v Pennant Hills	S.Myers (21), S.Hunter (22)
7	60 v NWS Hurricanes	S.Myers (64*), A.Maxwell (26)
8	59 v Macquarie Uni	A.Maxwell (48), A.Dodds (63)
9	55 v Macquarie Uni	A.Dodds (63), S.Dunn (17*)
10	39 v Lindfield	S.Dunn (31), C.Bezer (6*)

Second Grade – Bowling

		<u>O</u>	<u>M</u>	Runs	<u>Wickets</u>	<u>5 w l</u>	<u>10 w M</u>	<u>Ave</u>	<u>Best</u>	<u>Strike</u>	<u>Econ</u>
S	Hunter	190.5	52	533	39	1	0	13.67	5/18	29.36	2.79
Ρ	Mallyon	190	51	472	32	2	0	14.75	5/42	35.63	2.48
Α	Dodds	108	26	262	14	0	0	18.71	4/10	46.29	2.43
С	Camarsh	71	11	264	11	1	0	24.00	6/39	38.73	3.72
С	Bezer	65	13	191	9	0	0	21.22	3/19	43.33	2.94
S	Myers	56	10	198	8	1	0	24.75	5/27	42.00	3.54
С	Robertson	16.5	6	35	7	0	0	5.00	4/18	14.43	2.08
S	Dunn	63.1	5	262	7	0	0	37.43	2/44	54.14	4.15
M	Barry	25.4	8	85	4	0	0	21.25	2/60	38.50	3.31
S	Rickard	20	4	55	2	0	0	27.50	2/28	60.00	2.75
R	Higgins	3	3	0	1	0	0	0.00	1/0	18.00	0.00
Ρ	Langtry	7	2	16	1	0	0	16.00	1/16	42.00	2.29
L	Higgins	5	1	21	1	0	0	21.00	1/21	30.00	4.20
Τ	Holt	13	6	23	1	0	0	23.00	1/23	78.00	1.77
S	Manley	7	0	33	1	0	0	33.00	1/33	42.00	4.71
S	Rowe	16	4	65	1	0	0	65.00	1/21	96.00	4.06
С	Whitney	10	0	31	0	0	0	N/A	N/A	N/A	3.10
С	McKay	3	0	16	0	0	0	N/A	N/A	N/A	5.33



Captain Stu and Kate Myers (nee Pidgeon), with the possibility of many 2nd graders to come...

Third Grade Report:

2006/07 saw Third Grade complete their most successful season since the premiership winning side of 1973/74. Whilst we missed out on winning the Premiership by the closest of margins, a heart breaking one wicket loss in the Grand Final, we performed superbly throughout the season.

Our campaign did not get off to the start it deserved, with round one seeing no less than 20 regular Covies unavailable. We were subsequently thumped by Macquarie, and vowed to get revenge against them later in the year. Our second match was against the fancied South Sydney side. Led by a superb 144 by Chris Granger, we posted a more than competitive 303 on day one, and returned the next week to get our campaign off the mark with a one sided victory which saw us enforce the follow on, and collect 16 wickets chasing an outright.

We continued our strong start with good wins against Lindfield in which Mick Stone carried his bat for a fine 99 not out, and an innings and 30 run outright win against Georges River, achieved on the last ball of the match when Simon Rowe took a specky off a Craig Robertson full toss. John Lloyd, Stipey, John Harpham and Alex Dodds all contributed with the bat in getting us past 300 for the second time in the season. Some frustrating results in which wet weather played a part leading into Christmas saw us sit mid table at the break.

The first post Christmas match set the tone for the rest of the season with just about everyone contributing equally in a clinical defeat of Roseville. We had a minor hiccup against our eventual Grand Final rivals, Burwood in round 9, in what became the season defining moment. We sat together in the change rooms after that defeat and discussed what we needed to do to play finals cricket. We did not lose another game all year until the Grand Final.

Maximum points against Warringah, Strathfield and Epping, including a win against Strathfield by an innings and 140 runs, saw us finish 4th after the preliminary rounds, and playing Finals cricket. Our first match against North West Sydney Hurricanes was an excellent team win, with James Harpham leading with the bat in scoring a fine 54, and Craig Robertson and Chris Camarsh leading the way with the ball by taking 4 and 5 wickets respectively.

Our Semi pitted us against Macquarie Uni at Tantallon, and we were eager to exact our revenge. Our bowlers led the way, suffocating Uni to less than two runs an over, and restricting them to 134. We passed them 5 wickets down due to an excellent partnership between Brendan Hood and Chris Camarsh who put on a run a ball 67 run partnership to see us home and take Third Grade to its first Grand Final in 33 years.

The Grand Final was an excellent and fitting match to end the year. Our rivals, Burwood, were undefeated all year, had won the previous 3 Premierships, and had defeated us outright earlier in the year. We won the toss and batted first, and at 1-103 we should have posted a score of around 300. Unfortunately we could only manage another 101 runs for the loss of the next 9 wickets. Simon Rowe batted beautifully, and played his finest innings for the Club in accumulating 87. With the ball, all the bowlers bowled well, with the honours going to Chris Camarsh with 4-64 off 27 overs and Paul Backhouse, who with the benefit of hindsight was under bowled, as he almost won the match for us with 4-32 off 12.3 overs. It was heart breaking to get so close, as Burwood passed us 9 wickets down, but I am very proud of the way the boys played, in taking a team no other side could get close to, and almost winning the Premiership.

To the players. Chris Granger had another exceptional year with the bat and in the field. His best innings of the year was his 144 against South Sydney; however he backed that up with scores of 95 against Strathfield, 75 against Georges River and 56 against Warringah. He accumulated 583 runs at an average of 36 and took 9 catches at first slip. On the field he was a valuable deputy to me, and if only one of us deserved a premiership (all of us did!), it was Chris. Well done on the year, and thanks for everything, mate.

Geof Sundstrom joined us halfway through the year and kept the side amused, and his skipper on edge with his banal witticism in the field. I always breathed a sigh of relief when I saw the ball heading to Canny in the field, as he never dropped them. He took an absolute belter in the Grand Final to dismiss their skipper, who was on his way to a big score, and made it look easy. He played an important role at the top of the order and destroyed Epping in the final round to secure the double bonus points by scoring 40 off just 16 balls. Thanks for the season and all the help with covers too mate.

Opening bat and opening bowl, perfect complexion and just an all round fantastic bloke. Impossible? No way. I've just described Paul Backhouse. Pauly joined us mid season after returning from his wedding and a broken hand suffered at his South African Bucks Party. Paul claims to be a batsman. Most reckon he's a bowler. I'm happy to call him an all rounder. He played the perfect Costello to Canny's Abbot with the bat. He averaged 18 at the top of the order, but it was his crease occupation that made him so valuable. With ball he was superb and finished the season with an excellent 17 wickets at 16. Well done on a fine season mate.

Simon Rowe was a real find for the club. Like Pauly, Hippy kept telling me he was a batsman, but was far more effective with the ball. I actually believed him though, and persevered with him at the top of the order. He finally came good against Warringah and never looked back. Rowey finished the year with 333 runs at an average of 25 in Third Grade, and took 21 wickets at 20 with the ball. We look forward to big things from Simon in the top grades in years to come. Well done on a very good all round year mate.

James Harpham joined us mid year too, and played some fine innings, including his digs against Warringah and Southern Districts. His finest dig was in the Qualifying Final against the Hurricanes in which he scored a solid 54, setting the platform for our win. His enthusiasm in the field was important, if not occasionally offensive. Thanks for the year mate, it was a fun ride.

Brendan Hood knocked off an impressive milestone this year in passing 4000 runs for the club in his excellent Semi Finals innings of 58 not out. Brendan was the rock of our middle order, often coming in when we needed a partnership, and steadying the ship or setting up a winning total. Brendan's best dig was that Semi Final, but he also batted superbly against Auburn, Pennant Hills, Burwood, and an innings where a century was denied to him by a declaration, 82 not out off just 56 balls against Strathfield. Hoody scored 361 runs at 33, and his enthusiasm and skill in the field helped me out a lot. I would have loved you to have gotten a Premiership cap mate. After all the years you've put in, you certainly deserve one. Thanks for the year mate.

Chris Camarsh can probably claim to be just about player of the year for us. In third grade it is unusual to have 2 excellent all rounders, which we had in Pauly and Hippy. Put someone like Marshy into the mix, and you win most games you play. Chris played 9 matches for us. He scored 227 runs at 32, including excellent digs of 54 against Penno, 81 against Strathfield, and 30 not out against Mac Uni in the Semi Final. With the ball he was phenomenal, 26 wickets at less than 11 and an economy rate of 2 runs an over. He often bowled 20 over spells, and wanted more, and was a real

luxury to have in the side. His fielding was second to none. He had an extraordinary year and deserves his joint Bowler Of The Year Award. Well done mate.

John Harpham answered a call this year when the club was in desperate shortage of keepers, putting his hand up to fill the Third Grade spot. John kept admirably for someone who only just picked it up. His talk and enthusiasm on the field was excellent, if not confusing at times, and his glove work improved steadily each time he put on the gloves. If Junior continues as a keeper, he certainly has the potential to become an excellent gloveman for the Coves in the years to come. John did not get the opportunities with the bat that someone of his capabilities deserve. When you have a strong batting line up, guys who should be batting higher ordinarily need to drop down to accommodate the side. John batted at 9 for much of the year, and scored important runs there, none more so than his 67 against Georges River. I believe Junior will bat in higher grades in the top 6 in the years to come. Well done on a fine year mate.

Craig Robertson won a case of Crown Lager when he walked off the field after the Grand Final, his first (serious) injury free season for the Coves ever. Robbo led our attack all year, and it was sometimes almost impossible to ask him to have a spell. Early in the season, Robbo was absurdly unlucky in the wickets department, and had only snared 10 poles by Christmas. Things turned around for him post Christmas, and he finished with 27 Third Grade wickets (and 7 2nd Grade wickets) at an average of under 20. The highlight of the year for Robbo was when he claimed his first ever hattrick against Epping, wickets 2 and 3 coming via LBWs. Robbo won the Bowler Of The Year Award with Marshy, and also after 10 years, really deserved a Premiership. Well done on a fine year mate.

Matty Barry didn't get the opportunities with the ball he deserved, but with 4 quality seamers it was not always easy to take the pill from them. Matty took some important wickets with his leg spinners, including the top scorer for Mac Uni in the Semi. His fielding however was phenomenal. Matt took 11 catches, some of them ridiculous. A batsman only seemed to need to *think* about hitting the ball in the air in his vicinity to be caught by him. His chatter and enthusiasm in the field was always entertaining, and encouraging. It was a pleasure having you in the side mate. Thanks for the year.


Cameron Bezer suffered a horrific injury to his bowling hand early in the year which probably affected his performance as compared to last year. When Cam did play, he bowled very well in taking 10 wickets at 15, his best performance 5-36 of 21 overs against the Hurricanes in round 2, a performance that saw him straight back to Second Grade. With the bat he made a vital, and very good 22 against Southern Districts. Cam performed the 12th man duties in the Semi and Grand Finals, which was really appreciated. He's a fantastic Club Man, and a very good cricketer. I look forward to watching him play for the Coves in the coming years. Thanks mate.

To all the others who played with us this year, including Jon Anstey, Michael Dean, Paul Langtry, Suren Reddy, and our Prez Porky Lloyd, as well as the others, a big thank you. To all the guys I played with this year it has been an honour to lead you onto the park every Saturday and Sunday throughout the year. Thank you for all your support, and the way you played the game each week, always striving for that trophy we came so close to getting. Congratulations to our Frank Gray side who finally got the shield we have deserved for so long. Congratulations to First Grade on another fine year. Congratulations to the Club on our best season since 1970.

To the Committee, thanks for all your support throughout the season. Special mention to our Captains, Battler, Disco Stu, Clarkey and Keith Muppy, and our Chairman of Selectors, Jhints. Thanks for everything guys. To our Prez, Porky. Sorry we couldn't add another Trophy for you mate. Thank you for everything Lloydy. You are the reason this Club exists, and you should take credit for our success.

See you next season boys.

Gerard "Pusie" Boyle 3rd Grade Captain



Third Grade – 2006/2007 at a glance

RD HOME TEAM v AWAY TEAM

1 Macquarie University **7/168** P Chapman 44 R Cann 34 S Hunter 4/76 and **1/31**

def

Lane Cove 85 J Best 3/24 and **112** G Boyle 38 P Clift 6/53

2 South Sydney **147** T Holt 4/47 and **6/92** T Holt 4/34

def by

Lane Cove 9/301 C Granger 144 S Hunter 43 C Whitney 41

3 North West Sydney Hurricanes 216 R Gill 67 C Bezer 5/36 S Manley 4/53

drew

Lane Cove 3/96

4 Lane Cove 6/239 M Stone 99* C Granger 47

def

Lindfield 9/236(cc) E Lembke-Hogan 84 M Gribble 32 C Robertson 3/28

5 Georges River **150** D McErlain 54 M Syed 52 A Dodds 4/21 and **123** C Camarsh 3/22 A Dodds 3/33 C Robertson 3/34

def by

Lane Cove 9/303(dec) C Granger 75 JN Harpham 67 J Lloyd 43 A Dodds 41* D McErlain 4/48

6 Lane Cove 124 B Hood 35 P Bastow 4/35 M Szady 3/15

def by

Auburn Eagles 7/128 D Burton 41* S Rowe 5/32

7 Pennant Hills 2/66 M Duhigg 39

drew

Lane Cove 216 C Camarsh 54 B Hood 52 W Nicolson 4/60 M Duhigg 3/34

8 Lane Cove 7/173

def

Roseville 170 P Backhouse 3/35

9 **Lane Cove 79** and **140** B Hood 44

def by

Burwood Briars 3/259(dec)

10 Warringah 99 P Backhouse 4/26

def by

Lane Cove 8/263(cc) S Rowe 59 C Granger 56 JD Harpham 47

11 Southern Districts 9/222 S Rowe 4/41 C Camarsh 3/33

drew

Lane Cove 228 S Rowe 42 P Backhouse 31

12 Lane Cove 6/354(dec) C Granger 95 B Hood 82* C Camarsh 81 G Sundstrom 39 P Newell 3/47

Strathfield **8/118** B Karmaker 31 and **7/96** RJ Dix 30* C Robertson 3/19

13 Lane Cove 1/87 G Sundstrom 40

def

Epping 9/84 C Robertson 3/14 (inc hat-trick)

QF Lane Cove 167 JD Harpham 54 C Pathirinage 6/40 O Crotty 3/37

def

North West Sydney Hurricanes 138 C Indrele 42 C Camarsh 5/22 C Robertson 4/40

SF Lane Cove 5/135 B Hood 58* C Camarsh 30* P McInnes 3/35

def

Macquarie University 134 C Camarsh 4/24

GF Burwood Briars 9/207 P Backhouse 4/32 C Camarsh 4/64

def

Lane Cove 204 S Rowe 87

Third Grade – Batting

		<u>Inn</u>	<u>NO</u>	<u>100</u>	<u>50</u>	<u>Ducks</u>	H/S	Runs	<u>Ave</u>	<u>Catch</u>	<u>Stump</u>
С	Granger	18	2	1	3	3	144	583	36.44	9	0
В	Hood	13	2	0	3	0	82*	361	32.82	5 / 1 wk	0
S	Rowe	14	1	0	2	2	87	333	25.62	7	0
С	Camarsh	8	1	0	2	2	81	227	32.43	6	0
G	Sundstrom	11	0	0	0	0	40	199	18.09	4	0
G	Boyle	16	3	0	0	2	38	196	15.08	1	0
JN	Harpham	13	5	0	1	1	67	188	23.50	1 / 12 wk	0
JD	Harpham	9	0	0	1	0	54	165	18.33	3	0
Р	Backhouse	9	0	0	0	0	31	164	18.22	3	0
M	Stone	1	1	0	1	0	99*	99	N/A	2	0
S	Hunter	3	0	0	0	1	43	68	22.67	1	0
J	Anstey	4	0	0	0	0	27	65	16.25	4	0
J	Lloyd	6	0	0	0	1	43	58	9.67	0	0
С	Robertson	9	3	0	0	1	17	55	9.17	1	0
S	Reddy	5	0	0	0	0	26	48	9.60	1 wk	0
Α	Dodds	1	1	0	0	0	41*	41	N/A	0	0
С	Whitney	1	0	0	0	0	41	41	41.00	1	0
S	Dunn	2	0	0	0	0	14	28	14.00	0	0
С	Bezer	3	1	0	0	0	22	24	12.00	1	0
S	Manley	2	0	0	0	0	14	24	12.00	1	0
Ο	Fisher	3	0	0	0	0	10	16	5.33	0	0
Р	Langtry	1	0	0	0	0	14	14	14.00	1	0
M	Barry	5	1	0	0	2	7	13	3.25	11	0
В	Tompsett	2	0	0	0	1	12	12	6.00	0	0
J	Verco	3	1	0	0	1	7*	10	5.00	1 wk	1
Р	Tompsett	2	1	0	0	1	8*	8	8.00	0	0
M	Dean	2	1	0	0	0	4*	8	8.00	0	0
J	Clarke	1	1	0	0	0	3*	3	N/A	0	0
S	Campbell	2	1	0	0	0	1	1	1.00	0	0
Α	Maxwell	1	0	0	0	1	0	0	0.00	5 wk	0
Т	Holt	0								1	0
Α	Harper	0								0	0

Rest	Partn	ershing	2

DESU	- artificistifps	
1	59 v Warringah	S.Rowe (59), G.Sundstrom (20)
2	87 v Warringah	S.Rowe (59), C.Granger (56)
3	60 v Lindfield	M.Stone (99*), J.Anstey (27)
4	137 v Strathfield	C.Granger (95), C.Camarsh (81)
5	83 v Strathfield	C.Camarsh (81), B.Hood (82*)
6	118 v South Sydney	C.Granger (144), C.Whitney (41)
7	61 v Pennant Hills	B.Hood (52), C.Camarsh (54)
8	29 v Burwood	G.Boyle (20), S.Dunn (14)
	29 v Burwood	S.Rowe (15), S.Dunn (14)
9	95 v Georges River	JN.Harpham (67), A.Dodds (41*)
10	16 v Auburn	J.Clarke (3*), C.Robertson (12)

Third Grade – Bowling

		<u>O</u>	<u>M</u>	<u>Runs</u>	Wickets	<u>5 w l</u>	<u>10 w M</u>	<u>Ave</u>	<u>Best</u>	<u>Strike</u>	<u>Econ</u>
С	Robertson	213.1	59	531	27	0	0	19.67	4/40	47.37	2.49
С	Camarsh	137.2	41	284	26	1	0	10.92	5/22	31.69	2.07
S	Rowe	159	39	420	21	1	0	20.00	5/32	45.43	2.64
Р	Backhouse	111.3	34	283	17	0	0	16.65	4/26	39.35	2.54
С	Bezer	67.4	17	154	10	1	0	15.40	5/36	40.60	2.28
Τ	Holt	34.1	10	81	8	0	0	10.13	4/34	25.63	2.37
G	Boyle	52.1	7	198	8	0	0	24.75	2/2	39.13	3.80
Α	Dodds	28	9	54	7	0	0	7.71	4/21	24.00	1.93
S	Manley	19	5	72	6	0	0	12.00	4/53	19.00	3.79
S	Hunter	42.2	8	138	6	0	0	23.00	4/76	42.33	3.26
M	Barry	32	4	142	4	0	0	35.50	1/4	48.00	4.44
JN	Harpham	42	7	134	3	0	0	44.67	1/16	84.00	3.19
Р	Langtry	8	0	47	2	0	0	23.50	1/9	24.00	5.88
Р	Tompsett	1	0	8	1	0	0	8.00	1/8	6.00	8.00
G	Sundstrom	3.4	0	12	1	0	0	12.00	1/0	22.00	3.27
J	Clarke	4	1	13	1	0	0	13.00	1/13	24.00	3.25
С	Whitney	9	4	26	1	0	0	26.00	1/26	54.00	2.89
Α	Harper	9	1	54	1	0	0	54.00	1/54	54.00	6.00
Ο	Fisher	3	0	21	0	0	0	N/A	N/A	N/A	7.00
S	Dunn	5	0	38	0	0	0	N/A	N/A	N/A	7.60



Camarsh sends one down during the Grand Final, possibly off the cheating short run.



The loveliness of Paul Backhouse in full flight during the Grand Final.



Gerard Boyle knocks one through midwicket, also during the Grand Final.

Fourth Grade Report:

Firstly, I would like to take this opportunity to thank the committee and the other captains, Damian, Stu, Gerard and James Hinton (Chairman of Selectors) for the opportunity to captain a Lane Cove Cricket side, it was truly an honour. I saw my roll as captain of 4th grade as an opportunity to help bring on some talented players and we will see those results in the seasons to come.

The 2006/07 season was an interesting season for 4th grade both on and off the field. Off the field we started with a streaker on day 1 of the season, and in week 3 witnessed a teenage couple going for it on the basket ball court. We had players pulling out all over the place in the early rounds and players not turning up in the second week prior to Christmas. On the field we faced many challenges, some players not only making their debut for Lane Cove and Shires Cricket but also their very first games of ocializi cricket. However, all in all, the boys not only did Lane Cover Cricket Club proud, they did themselves proud.

During a lengthy season, the standouts were as follows:

Mike Dean –for a 16 year old he played with a maturity beyond his years and went on to help the under 24s win their premiership and play 2nd grade.

Brian Scott – although in his 50s (I think), I could ask him to bowl 25 overs and he would. His leadership with the likes of Luke Higgins and Patty Tompsett was invaluable and I think these 2 guys actually may have learnt a thing or two.

Steve Flynn & Justin Sharp – taking 9 wickets between them (6 for Flynnie & 3 for Sharpie) they showed us all (including 2nd grade, who came down to watch how to bowl line and length). Flynnie also showed us how to come back after being hit for 6 over the basket ball courts and onto the road on the full, by taking out the guys middle stump the very next ball.

Justin Sharp – the best dummy spit, and yes, I ran him out (he should learn to say no).

Graham Scott – Post Christmas he had scored 75 not out against Roseville, 103 not out against Southern Districts in a partnership of 170 odd with myself (120 for me after I ran myself out and Sharpie gave me out, even if he did not I am sticking with it) and 75 not out against Strathfield.

Paul Langtry – More known around the club as a bowler of sorts, well we can now say all-rounder (I will use that term loosely for now). He opened the batting against Auburn, knocked up a 50, and several other contributions along the way saw him eventually opening the batting in 2nd grade.

From a team perspective the match against Roseville was by far one of the best moments of the season, yes we got our butts kicked on week 1, being rolled for 114 (an unbeaten 40 from Mike Dean) and sent back in one week one after Roseville got the runs. However week 2 was another side – we went on to set Roseville 206 runs and we got them 4 down. We bowled well, fielded well and if it was not for some biased umpiring we would have walked away with the points.

Whilst the season was long and arduous at times, it was enjoyable, and I hope all the players from 4s had a good season.

There are two people I would like to thank that have supported me in not only the season past but all my time with the Lane Cove Cricket Club – my wife Ilona and daughter Chloe. I would like to thank them specifically for tolerating the ringing around during the season and for putting up with me when I came home cranky after another loss.

Kyle Clarke 4th Grade Captain

Fourth Grade – 2006/2007 at a glance

RD HOME TEAM v AWAY TEAM

1 Lane Cove 113 M Dean 50 W Folkard 3/9 C Hole 3/13

and 84 C Hole 4/25

def by

Macquarie University 4/300(dec) S O'Reilly 103* D Gracie 76 G Brown 73* L Higgins 3/42

2 Lane Cove 286 TW Scarfe 51 S Willoughby 49 M Dean 44 K Clarke 34 L Higgins 31

def

South Sydney 6/409(dec)

3 Lane Cove 5/27 C Pathirinage 3/14

drew

North West Sydney Hurricanes 254 D Worsley 99 T Randell 31 A Spadaro 31 M Barry 6/110

4 Lindfield 4/181 K Reddy 103*

def

Lane Cove 8/180(cc) J Lloyd 70* J Joyce 3/43

5 Lane Cove 7/270 O Fisher 87 B Scott 40 J Clarke 34* R Ykmour 3/93

def

Georges River 255 IM Edwards 57 KJ Croom 42 B Scott 4/57 O Fisher 3/48

6 Auburn Eagles 5/215 NK Ross 90 TK Ross 63 B Scott 3/49

def

Lane Cove 200 P Langtry 50 M Sawyer 39 P Abboud 5/47

7 Lane Cove 127 K Clarke 52 R Vergis 4/20 M Taylor 3/11 (inc hat-trick)

def by

Pennant Hills 224 P Showin 53 N Jackson 43 P Tompsett 4/34 B Scott 3/68

8 Roseville 3/118(dec)

and 5/194

def

Lane Cove 114 M Dean 40*

and 4/210(dec) G Scott 75* S Flynn 43

9 Burwood Briars 6/320(dec)

def

Lane Cove 152 J Lloyd 45

10 Lane Cove 133 P Langtry 40

def by

Warringah 8/203(cc) B Scott 3/27

11 Lane Cove 5/352(dec) K Clarke 120 G Scott 103* J Clarke 36*

def

Southern Districts **220** S Jamieson 58 K Ali 52 B Quinn 30* B Scott 6/50 and **167** S Jamieson 94 S Flynn 6/31 J Sharp 3/19

12 Strathfield **153** J Clarke 4/32 S Reddy 3/27 B Scott 3/45

def by

Lane Cove 6/160 G Scott 75* J Lloyd 37 D Whiteway 3/27 T Dolan 3/32

13 Epping **8/108** B Scott 3/24

def

Lane Cove 107 B Tompsett 32

Fourth Grade – Batting

		<u>Inn</u>	<u>N</u>	<u>100</u>	<u>50</u>	<u>Ducks</u>	<u>H/S</u>	<u>Runs</u>	<u>Ave</u>	<u>Catch</u>	<u>Stump</u>
Κ	Clarke	15	0	1	1	0	120	337	22.47	3	1
G	Scott	8	3	1	2	1	103*	293	58.60	6 / 2 wk	0
M	Dean	9	1	0	1	1	50	185	23.13	1	0
J	Lloyd	7	1	0	1	0	70*	178	29.67	2	0
Ο	Fisher	4	0	0	1	0	87	139	34.75	0	0
В	Tompsett	11	1	0	0	0	32	135	13.50	7	0
Р	Langtry	5	0	0	1	0	50	128	25.60	0	0
J	Clarke	9	3	0	0	0	36*	124	20.67	0	0
В	Scott	10	2	0	0	3	40	124	15.50	3	0
L	Higgins	8	1	0	0	1	31	103	14.71	2	0
S	Flynn	11	1	0	0	1	43	87	8.70	9 wk	3
J	Sharp	5	0	0	0	0	24	69	13.80	0	0
Т	Scarfe	1	0	0	1	0	51	51	51.00	1	0
S	Willoughby	1	0	0	0	0	49	49	49.00	2 wk	0
M	Sawyer	2	0	0	0	0	39	41	20.50	1	0
L	Gray	4	1	0	0	1	15	37	12.33	2	0
M	Barry	2	0	0	0	0	23	31	15.50	1	0
J	Anstey	1	0	0	0	0	27	27	27.00	0	0
S	Karim	2	0	0	0	1	21	21	10.50	0	0
S	Campbell	1	0	0	0	0	17	17	17.00	0	0
С	Preston	4	1	0	0	1	12	13	4.33	1	0
Р	Holmes	1	0	0	0	0	9	9	9.00	0	0
Ν	Sharples	1	0	0	0	0	9	9	9.00	1	0
Ρ	Tompsett	5	0	0	0	1	4	8	1.60	0	0
Т	Willoughby	5	2	0	0	3	7*	7	2.33	0	0
I	Bellamy	1	1	0	0	0	5*	5	N/A	0	0
В	Hood	1	1	0	0	0	4	4	4.00	0	0
J	Paske	2	1	0	0	1	4*	4	4.00	0	0
J	Verco	1	0	0	0	0	3	3	3.00	2	0
Α	Malik	2	0	0	0	1	2	2	1.00	0	0
D	Holt	2	0	0	0	1	1	1	0.50	0	0
S	Dunn	1	0	0	0	1	0	0	0.00	1	0
S	Reddy	1	0	0	0	1	0	0	0.00	0	0
- 1	Minhas	1	0	0	0	1	0	0	0.00	0	0
R	Higgins	0								1	0

Best Partnerships

1	74 v Pennant Hills	K.Clarke (52), P.Langtry (19)
2	47 v Southern Districts	K.Clarke (120), J.Sharp (24)
3	178 v Southern Districts	K.Clarke (120), G.Scott (103*)
4	87 v Strathfield	G.Scott (75*), J.Lloyd (37)
5	79 v South Sydney	M.Dean (44), T.Scarfe (51)
6	68* v Southern Districts	G.Scott (103*), J.Clarke (36*)
7	41 v Burwood	J.Lloyd (45), J.Sharp (10)
8	41 v Macquarie Uni	B.Scott (26), S.Karim (21)
9	27 v Roseville	M.Dean (40*), L.Higgins (14)
10	20 v South Sydney	T.Willoughby (0*), C.Preston (12)

Fourth Grade – Bowling

		<u>O</u>	<u>M</u>	Runs	Wickets	<u>5 w I</u>	<u>10 w M</u>	<u>Ave</u>	<u>Best</u>	<u>Strike</u>	<u>Econ</u>
В	Scott	214	38	638	31	1	0	20.58	6/50	41.42	2.98
J	Clarke	78.2	10	280	10	0	0	28.00	4/32	47.00	3.57
Р	Tompsett	78	9	350	10	0	0	35.00	4/34	46.80	4.49
L	Higgins	72	3	303	8	0	0	37.88	3/42	54.00	4.21
Р	Langtry	41	1	231	7	0	0	33.00	2/41	35.14	5.63
M	Barry	47.5	6	245	7	1	0	35.00	6/110	41.00	5.12
S	Flynn	10	3	31	6	1	0	5.17	6/31	10.00	3.10
Ο	Fisher	33	1	141	6	0	0	23.50	3/48	33.00	4.27
L	Gray	35.1	3	152	4	0	0	38.00	2/33	52.75	4.32
J	Sharp	10	2	19	3	0	0	6.33	3/19	20.00	1.90
S	Reddy	10	1	27	3	0	0	9.00	3/27	20.00	2.70
С	Preston	21.5	3	93	3	0	0	31.00	2/18	43.67	4.26
S	Dunn	10	1	32	2	0	0	16.00	2/32	30.00	3.20
В	Tompsett	22.2	4	76	2	0	0	38.00	2/29	67.00	3.40
K	Clarke	21	1	75	1	0	0	75.00	1/12	126.00	3.57
Α	Malik	3	0	6	0	0	0	N/A	N/A	N/A	2.00
Т	Scarfe	13	1	40	0	0	0	N/A	N/A	N/A	3.08
S	Karim	10	0	37	0	0	0	N/A	N/A	N/A	3.70
D	Holt	5	1	20	0	0	0	N/A	N/A	N/A	4.00
Р	Holmes	6	0	24	0	0	0	N/A	N/A	N/A	4.00
M	Dean	13	2	58	0	0	0	N/A	N/A	N/A	4.46
M	Sawyer	2	0	11	0	0	0	N/A	N/A	N/A	5.50
- 1	Bellamy	9	1	51	0	0	0	N/A	N/A	N/A	5.67
- 1	Minhas	6	0	36	0	0	0	N/A	N/A	N/A	6.00
J	Paske	4	0	28	0	0	0	N/A	N/A	N/A	7.00
Τ	Willoughby	17	0	130	0	0	0	N/A	N/A	N/A	7.65
J	Lloyd	2	0	20	0	0	0	N/A	N/A	N/A	10.00



Graeme Scott, 293 runs at 58.6, winner of the 4th grade batting award. And Porky. And Hinto. Napping.

Fifth Grade Report:

At the beginning of the 06/07 season the committee decided to enter a team in the Metropolitian shield competition for the first time.

The season was one of mixed fortunes; having played 16 games winning 4 over Lindfield, Pennant Hills and Auburn. But these stats don't show how competitive we were. There were three games that came down to the last few overs where we narrowly lost; which showed the attitude of the side for the entire season

The beginning of the season saw some tough competition with Rowe, Manley and Webb among the major run scorers. With no permanent captain it wasn't until round 5 that the side celebrated its first win on the back of Daryl Webb's unbeaten maiden ton for the club, carrying his bat. Webby was the back bone of the sides batting attack with his opening starts steering us towards 45 overs on most occasions. Webby was well supported this season with Steve Campbell, Nick Sharples, Nick Papastamatis, Justin Verco and John Anstey playing some vital digs throughout the course of the season.

Matt Smith was by head and shoulders the standout keeper of the competition with 10 dismissals and 3 assisted run outs. His middle order batting was crucial in seeing us post competitive scores and batting out the allotted overs.

The bowling attack was spearheaded by Craig Preston who consistently put pressure on batsmen with his pace and ability to do things with the new ball. His new ball partner Jason Warn also had batsmen in trouble throughout the season and took some key wickets. The two were backed up by Sam Cox, Indiprit Minhas, Paul Ritchie, Chris Frankisk, Azim Malik and Owen Fisher.

The Team was well served by the clubs masters players who helped out on short notice and were more than handy. Notable achievements by master's players include David Thompson 74 and Warrick Guard 52*.

The Highlight of season was the win against Pennant Hills prior to Christmas where the side consisted of 6 under 16 players and 2 English Backpackers. We managed to post together 150 runs from our 45 overs, but it was our bowling and fielding which won us the match. Having us on the ropes at 2/80 all out 140. Preston took 4/14 off 9, Cox 1/6 off 5 and Willoughby 2/14 off 7.

Through out the season the side used 54 players which is hard for a team to find consistency but we always turned up with 11 players ready to give it a shot.

I would like to thank Owen Fisher, Daryl Webb and Matt Smith for the support they gave me on the field. James Hinton for running the side for the first 4 rounds. Murray Holmes who helped out on numerous occasions with finding players at the last minute. Sam Cox for brining himself and the Riverview boys to the club and we look forward to seeing you next year. The other captains of the club for their support in particular Kyle Clark who I spent many a time with discussing selections. The Committee for giving this team an opportunity and introducing new players to the club. John Lloyd and my old man for the support that was given throughout the year on all matters.

Trent Willoughby 5th Grade Captain

Fifth Grade – 2006/2007 at a glance

RD HOME TEAM v AWAY TEAM

1 Lane Cove

V

Bye

2 Burwood Briars 7/168(cc) J Bates 3/29

def

Lane Cove 9/154 S Rowe 45 D Webb 35

3 Lane Cove 9/129 C Bezer 31 O Murray 3/5

def by

Pennant Hills 5/131 L Smith 43

4 South Sydney 9/125

def

Lane Cove 9/121 S Manley 68

5 Lindfield 7/212 R Slobodian 59* D Gibson 55 D Storer 39 A Malik 3/24

def by

Lane Cove 6/238 D Webb 139*

6 Macquarie University

drew

Lane Cove

7 Lane Cove 97 S Duhigg 5/17

def by

Auburn Eagles 1/98 G Sheargold 39* DM Costin 36*

8 Lane Cove

v

Bye

9 Burwood Briars 9/164 S Karim 4/24 J Phillips 3/30

def

Lane Cove 9/162(cc) D Webb 45

10 Auburn Eagles 5/150 A Simon 66* G Sanders 43

def

Lane Cove 8/219(cc) D Thompson 74 G Sundstrom 53 A Burns 45 A Simon 3/27

11 Auburn Eagles **168** S Lopez 32 I Minhas 4/31 J Warn 3/36

def by

Lane Cove 3/170 G Sundstrom 71* D Webb 30

12 Pennant Hills 140 W Nicolson 33 C Preston 4/14

def by

Lane Cove 9/150(cc) P Holmes 49 M Smith 31

13 Lane Cove

7

Bye

14 Lane Cove 9/252(cc) D Webb 90 J Anstey 61 M Smith 38* C Gearside 3/42

def

Lindfield 116 J DeSilva 42 S Campbell 3/11 N Sharples 3/27 P Ritchie 3/43

15 Pennant Hills 2/80 Q Azimi 55*

def

Lane Cove 78 A Ahmadzai 5/9 M Foxton 3/18

16 Burwood Briars 6/149 P Ritchie 3/25

def

Lane Cove 148 N Papastamatis 40

17 Lane Cove 212 T Willoughby 32* A Singh 4/43

def by

Macquarie University 7/269(cc) L Nichols 89 R McIntyre 68

18 South Sydney **4/135**

def

Lane Cove 9/132(cc) W Gard 52*

19 South Sydney 5/107(cc) C Frankish 3/20

def

Lane Cove 99

20 Lane Cove

drew

Macquarie University 6/276(cc) J Ingram 80 L Nichols 76 J Bird 43* C Preston 3/47

21 Lindfield 176 D Storer 34 L Treadwell 33 S Karim 3/26

def

Lane Cove 125 M Smith 42 S Vitorovic 4/16

Fifth Grade – Batting

	<u>Inn</u>	<u>NO</u>	<u>100</u>	<u>50</u>	<u>Ducks</u>	H/S	Runs	<u>Ave</u>	<u>Catch</u>	<u>Stump</u>
D Webb	10	1	1	1	0	139*	404	44.89	3	0
M Smith	10	3	0	0	1	42	201	28.71	6 wk	4
G Sundstrom	2	1	0	2	0	71*	124	124.00	1	0
J Anstey	5	0	0	1	0	61	124	24.80	2	0
T Willoughby	11	3	0	0	1	32*	106	13.25	4	0
N Papastamatis	5	0	0	0	1	40	82	16.40	1	0
O Fisher	6	0	0	0	0	27	82	13.67	1	0
S Campbell	6	0	0	0	1	19	78	13.00	1	0
D Thompson	1	0	0	1	0	74	74	74.00	0	0
S Manley	1	0	0	1	0	68	68	68.00	0	0
C Preston	9	1	0	0	1	21	65	8.13	1	0
S Rowe	2	0	0	0	0	45	61	30.50	0	0
O Young	3	1	0	0	0	27*	54	27.00	1	0
P Ritchie	4	0	0	0	0	17	53	13.25	0	0
W Gard	1	1	0	1	0	52*	52	N/A	0	0
A Burns	2	0	0	0	0	45	51	25.50	0	0
P Holmes	1	0	0	0	0	49	49	49.00	2	0
N Sharples	6	0	0	0	2	17	45	7.50	0	0
A Southcott	2	0	0	0	0	25	39	19.50	0	0
J Verco	7	0	0	0	2	12	36	5.14	2 wk	0
A Malik	6	3	0	0	0	14*	32	10.67	2	0
C Bezer	1	0	0	0	0	31	31	31.00	0	0
T O'Malley-Jones	4	1	0	0	2	21	31	10.33	0	0
I Minhas (4	0	0	0	1	23	29	7.25	0	0
S Cox	7	1	0	0	1	10	28	4.67	1	0
J Warn	8	5	0	0	3	19*	27	9.00	4	0
M Holmes	6	0	0	0	2	12	22	3.67	1	0
I Bellamy	1	0	0	0	0	19	19	19.00	0	0
G Squadrito	2	0	0	0	1	15	15	15.00	0	0
J Phillips	1	0	0	0	0	14	14	14.00	0	0
A Harper	1	0	0	0	0	13	13	13.00	0	0
J Bates	1	0	0	0	0	12	12	12.00	0	0
E Petrie	1	Ö	0	0	0	11	11	11.00	0	0
G Minhas	3	1	0	0	0	6*	10	5.00	1	0
S Willoughby	1	0	0	0	0	9	9	9.00	1 wk	1
M White	1	0	0	0	0	9	9	9.00	0	0
S Dunn	1	0	0	0	0	6	6	6.00	0	0
S Flynn	1	0	0	0	0	6	6	6.00	0	1
P Langtry	1	0	0	0	0	5	5	5.00	0	0
D Naughton	1	0	0	0	0	5	5	5.00	0	0
S Reddy	1	0	0	0	0	5	5	5.00	0	0
B Gurrie	1	0	0	0	0	4	4	4.00	0	0
C Frankish	3	0	0	0	2	3	3	1.00	0	0
B Tolj	1	0	0	0	0	1	1	1.00	0	0
D Holt	1	0	0	0	0	1	1	1.00	0	0
I Davidson	1	0	0	0	1	0	0	0.00	0	0
C Camarsh	1	0	0	0	1	0	0	0.00	0	0
L Higgins	1	0	0	0	1	0	0	0.00	0	0
M Wamsteeker	1	0	0	0	1	0	0	0.00	0	0
L White	1	0	0	0	1	0	0	0.00	0	0
O Tatham	1	0	0	0	1	0	0	0.00	0	0
B Tompsett	2	0	0	0	2	0	0	0.00	0	0

S Karim 2 0 0 0 2 0 0 0.00 1 0 M Gregg 0 0 0 0 0 0 0 0

Best Partnerships

1 80 v Auburn Eagles G.Sundstrom (71*), D.Webb (30) 2 119 v Lindfield D.Webb (90), J.Anstey (61) D.Webb (22), S.Manley (68) 3 57 v South Sydney 4 83* v Auburn Eagles G.Sundstrom (71*), O.Young (27*) 5 63 v Auburn Eagles D.Thompson (74), A.Burns (45) 6 55 v Pennant Hills P.Holmes (49), I.Bellamy (19) 7 47* v Lindfield D.Webb (139*), A.Malik (14*) 8 27 v Pennant Hills T.O'Malley-Jones (21), C.Bezer (31) 9 24 v Macquarie Uni T.Willoughby (32*), C.Preston (21) T.Willoughby (32*), I.Minhas (23) 10 63 v Macquarie Uni



When too much Mup is never enough. Trent Willoughby, 5th grade Captain.

Fifth Grade – Bowling

		<u>O</u>	<u>M</u>	Runs	<u>Wickets</u>	<u>5 w l</u>	<u>10 w M</u>	<u>Ave</u>	<u>Best</u>	<u>Strike</u>	<u>Econ</u>
С	Preston	71	8	270	14	0	0	19.29	4/14	30.43	3.80
S	Cox	45	6	161	8	0	0	20.13	2/15	33.75	3.58
Ν	Sharples	43	4	210	8	0	0	26.25	3/27	32.25	4.88
S	Karim	25.1	4	77	7	0	0	11.00	4/24	21.57	3.06
Ρ	Ritchie	36	6	120	7	0	0	17.14	3/25	30.86	3.33
I	Minhas	30.5	3	128	7	0	0	18.29	4/31	26.43	4.15
S	Campbell	17.4	2	86	6	0	0	14.33	3/11	17.67	4.87
С	Frankish	26	2	102	6	0	0	17.00	3/20	26.00	3.92
J	Warn	46.1	6	203	6	0	0	33.83	3/36	46.17	4.40
S	Rowe	14	0	44	4	0	0	11.00	2/11	21.00	3.14
Α	Malik	23	4	102	4	0	0	25.50	3/24	34.50	4.43
Т	Willoughby	29	4	143	4	0	0	35.75	2/14	43.50	4.93
J		9	1	29	3	0	0	9.67	3/29	18.00	3.22
J	Phillips	9	1	30	3	0	0	10.00	3/30	18.00	3.33
G	Sundstrom	17	5	58	3	0	0	19.33	2/26	34.00	3.41
S	Reddy	7	0	21	2	0	0	10.50	2/21	21.00	3.00
D	Holt	7	0	24	2	0	0	12.00	2/24	21.00	3.43
	Naughton	6	0	25	2	0	0	12.50	2/25	18.00	4.17
M	Gregg	5.4	1	37	2	0	0	18.50	2/37	17.00	6.53
G	Minhas	12	1	52	2	0	0	26.00	1/17	36.00	4.33
Ο	Fisher	25	0	152	2	0	0	76.00	1/22	75.00	6.08
S	Manley	7	2	14	1	0	0	14.00	1/14	42.00	2.00
Т	O'Malley-Jones	5	1	14	1	0	0	14.00	1/14	30.00	2.60
Ρ	Langtry	9	1	21	1	0	0	21.00	1/21	54.00	2.33
M	Wamsteeker	4	0	30	1	0	0	30.00	1/30	24.00	7.50
С	Camarsh	9	0	33	1	0	0	33.00	1/33	54.00	3.67
Ν	Papastamatis	13	1	47	1	0	0	47.00	1/35	78.00	3.62
L	Higgins	9	0	66	1	0	0	66.00	1/66	54.00	7.33
Α	Southcott	9	1	16	0	0	0	N/A	N/A	N/A	1.78
ı	Davidson	7	1	19	0	0	0	N/A	N/A	N/A	2.71
G	Squadrito	5	0	20	0	0	0	N/A	N/A	N/A	4.00
С	Bezer	6	0	27	0	0	0	N/A	N/A	N/A	4.50
D	Webb	2	0	10	0	0	0	N/A	N/A	N/A	5.00
M	White	1	0	6	0	0	0	N/A	N/A	N/A	6.00
ı	Bellamy	3	0	19	0	0	0	N/A	N/A	N/A	6.33
S	Dunn	5	0	33	0	0	0	N/A	N/A	N/A	6.60
M	Holmes	9	0	69	0	0	0	N/A	N/A	N/A	7.67
0	Tatham	3	0	27	0	0	0	N/A	N/A	N/A	9.00

Frank Gray Shield Report:

It gives me great pleasure to write the annual report for the Lane Cove Frank Gray team for 2006/07. The season started out in an unfamiliar fashion, we weren't the runners up from the year before! The other predicament that faced a number of the players was that although we had dominated the competition for the last couple of years this was our last chance to grab a premiership. Personally from the start of the year I knew that my career at Lane Cove would never be complete with out a premiership in u'24s and I have a feeling a few other guys felt the same way.

Our season got off to a terrific start against the green men, I think we may have hit a six from the first ball of the season to signal that this team would back themselves and each other like never before. The game as it turned out would signal to the competition that Lane Cove had arrived with the total package and were ready to win. In the game, Lane Cove amassed 5/333 with Mackenzie 64, D Naughton 77, Bates 73no and Maxwell 38no leading the way to highest total in my memory ever by a FG side. It has been said that the biggest difference to the LCCC side that day was the absence of the team song, as it was decided among the team that no song would be sung until the job was done and that job was a premiership to the good guys!

The rest of the season continued on as the previous seasons we made a mockery of other teams trying to compete against us, the two blues controlled every game even employed a rotation policy during the Australian Golf Open! Lane Cove really toweled a few teams including the high flying Macquarie Uni beating them 2 down.

Round 4 had a special significance playing the premiers from last year who won with out facing the two blues and who had run their mouth insisting they would go back to back. Lane Cove actually humiliated the Epping Bulls dismissing them for 75; Dodds and Mackenzie claiming 4 wickets a piece. 75 was obviously a laughable score for the high flying Covies with the aging McKay and Naughton making short work of that measly total.

Round 5 also had the two blues on their toes, up against an Auburn side that contained some the young superstars of the 1st grade competition and a top of the table game to boot Lane Cove knew this was their main rival for the coveted Frank Gray shield. As it was Lane Cove answered the call from their captain to produce their best effort which was answered by the team and resulted in a convincing victory.

From then on we knew that we had the ability to go through undefeated and despite calls from some senior player to 'throw' a game to get rid of the hoodoo, Lane Cove was once again the undefeated premiers of the Frank Gray competition.

February was always a testing month for Lane Cove and the failures from the years before weren't forgotten among the senior players, especially when the Covies chasing the meager total of 117 against Strathfield. They made hard word work in the chase with the senior players going missing and relying on the rookies, especially Michael Dean 18no and Alex Maxwell (11) who produced every time he was called upon by the team; Lane Cove reaching the target 8 down and with a sigh of relief.

The semi final was the cause of celebration and concern among Covies old and young with skipper Naughton leaving the field early on with what was suspected a broken hand. The rain eventually intervened with Mac Uni in all sorts of trouble a 5/88. Don King would eventually call the bout a no contest with LCCC advancing to the final.


The final was not uncharted territory for some of the Covie team but territory that posed significant nightmares as they had reached this point three times before but on each occasion failed to bring home the bacon. I really can't remember the game that well but the score card says a few things: Bates the best bowler in the comp finally took a few wickets, Naughton burgled his way to 3 (I think he was throwing), Mackenzie the ultimate reliable team mate chipped in with two and passed the all time wicket taker for a single season (29) in the Frank Gray Comp and Cam Bezer stopped 'catching' beach balls long enough to grab a single pole, Dodds didn't contribute. The batting showed the superiority of Lane Cove chasing Auburn's 169 with ease 4 down. Naughton top scored with 85 and for good measure passes the all time run scoring record for the comp (535 @ 107.0) Phil Brett played the best innings I've seen in Lane Covies history with 45 at the top of the order before being run out by D Naughton.

As well as passing the Frank Gray run scoring record, Damian also took 16 wickets at 10.4, 7 catches and 2 run outs to be the stand out player of the competition by some distance. He was duly recognized as such at the Shires presentation night; receiving the Frank Gray Player of the Season award for the second time in three years as well as being adjudged the Player of the Grand Final.

The 2006/07 season was one to cherish and defiantly ranks as one the most memorable seasons in my time at Lane Cove. I would like to personally thank each captain I have played under that includes David Lloyd, Sam Stewart, Stuart Myers, and Damian Naughton. I would also like to welcome and thank the new players that have joined the LCCC family and taken us that extra step to premiership glory. I would also like to thank the following players for their service as they leave the Frank Gray competition: Tim Naughton, Damian Naughton, Simon Rowe and Cameron Bezer.

Good luck to the boys next year; it is with great sadness that after 12 years of playing on Sundays I will no longer be a member of the Covie cubs.

Cameron McKay



Frank Gray – 2006/2007 at a glance

RD HOME TEAM v AWAY TEAM

1 Lane Cove

3/160 D Naughton 80* M Mackenzie 44

def

Strathfield 159 P Bolster 32 D Naughton 3/16 S Rowe 3/24

2 Warringah 100 C Bezer 4/25

def by

Lane Cove 5/333(cc) D Naughton 77 J Bates 73* M Mackenzie 64 C McKay 40 A Maxwell 38*

3 Lane Cove 2/177 P Brett 78 C McKay 49

def

Macquarie University 176 P Rai (Prashant) 84 J Bates 3/39

4 Lane Cove 5/82

def

Epping Bulls **75** A Dodds 4/21 M Mackenzie 4/25

5 Auburn Eagles 125 ID Cowan 35 D Naughton 4/14

def by

Lane Cove 237 D Naughton 61 C McKay 35 ID Cowan 4/36 MD Treloar 3/32

6 South Sydney 116 M Mackenzie 8/32

def by

Lane Cove 301 D Naughton 96 M Mackenzie 46 P Brett 44 S Rowe 31

7 Lane Cove 202 D Naughton 89 J Bates 42

def

Burwood Briars 192 M Mackenzie 3/26

QF Lane Cove 8/119 N Dix 3/20

def

Strathfield 117 A Sylvester 32 D Naughton 3/15 S Rowe 3/24

SF Lane Cove

drew

Macquarie University **5/88** L Hanna 40 M Mackenzie 3/20

GF Lane Cove 4/170 D Naughton 85* P Brett 45

def

Auburn Eagles **169** D Naughton 3/22 J Bates 3/25



Lane Cove – 2006/07 Frank Gray Premiers

Frank Gray – Batting

		<u>Inn</u>	<u>NO</u>	<u>100</u>	<u>50</u>	<u>Ducks</u>	H/S	Runs	<u>Ave</u>	<u>Catch</u>	<u>Stump</u>
D	Naughton	9	4	0	6	0	96	535	107.00	7	0
M	Mackenzie	8	0	0	1	1	64	217	27.13	3	0
Ρ	Brett	9	0	0	1	1	78	208	23.11	7 / 3 wk	0
J	Bates	7	2	0	1	0	73*	203	40.60	5	0
С	McKay	8	1	0	0	0	49	168	24.00	5	0
S	Rowe	7	1	0	0	1	31	80	13.33	3	0
Α	Maxwell	6	1	0	0	0	38*	74	14.80	4	0
M	Dean	6	2	0	0	1	19	46	11.50	3	0
Τ	Naughton	4	1	0	0	1	11	20	6.67	10 wk	0
JN	Harpham	3	0	0	0	2	11	11	3.67	3	0
Α	Dodds	2	0	0	0	0	7	9	4.50	0	0
С	Bezer	3	3	0	0	0	6*	6	N/A	4	0

Best Partnerships

1	125 v Macquarie Uni	

2 86 v South Sydney

3 142 v Warringah

4 97 v Auburn Eagles (GF)

5 47 v Auburn Eagles

6 116* v Warringah

7 32 v Auburn

8 16 v Strathfield (QF)

9 18* v Strathfield (QF)

10 18 v South Sydney

P.Brett (78), C.McKay (49)

P.Brett (44), M.Mackenzie (46)

M.Mackenzie (64), D.Naughton (77)

P.Brett (45), D.Naughton (85*)

D.Naughton (61), M.Dean (19)

J.Bates (73*), A.Maxwell (38*)

J.Bates (22), A.Maxwell (19)

M.Dean (18*), A.Maxwell (11)

M.Dean (18*), T.Naughton (8*)

JN.Harpham (11), C.Bezer (6*)

Frank Gray – Bowling

		<u>O</u>	<u>M</u>	<u>Runs</u>	<u>Wickets</u>	<u>5 w l</u>	<u>10 w M</u>	<u>Ave</u>	<u>Best</u>	<u>Strike</u>	<u>Econ</u>
M	Mackenzie	89.1	11	276	29	1	0	9.52	8/32	18.45	3.10
D	Naughton	51.2	10	167	16	0	0	10.44	4/14	19.25	3.25
S	Rowe	38.5	0	163	11	0	0	14.82	3/24	21.18	4.20
С	Bezer	62	9	198	11	0	0	18.00	4/25	33.82	3.19
J	Bates	78.3	12	250	11	0	0	22.73	3/25	42.82	3.18
Α	Dodds	65	13	198	10	0	0	19.80	4/21	39.00	3.05
JN	Harpham	6	1	14	1	0	0	14.00	1/14	36.00	2.33
С	McKay	8	1	24	1	0	0	24.00	1/15	48.00	3.00



Joel Bates prepares to send down another half-voley at very hittable pace.



Mike Dean leads the boys off after guiding the U24's home in their only close finish of the season.

Masters Report – Blue:

The 2006-7 season for LCCC Blues was an important one as many new faces joined this vibrant yet long established team. The side ran midfield in a competition whose standards are increasing every year. Had a few close games gone our way the season would have looked very different. Great wins against Lane Cove White (2^{nd}) and Manly (4^{th}) highlighted the teams ability to lift for the important games.

The highlight of the season was the side's resounding defeat of Lane Cove White in a keenly contested match to win the inaugural Bob Radford Trophy. This annual clash will grow to become a season highlight for the Lane Cove Club in general. Our side in particular wishes to thank John and Anne French and John Lloyd for bringing this annual Masters fixture into being and contributing to a great day for the Club and indeed the Masters competition.

The side was captained by the leadership group of Dave Treweek, Lee Frankish, Ed Petrie and Richard Pym – all of whom brought innovative approaches to the games. Dave Treweek had a standout year with both bat and ball topping the bowling and batting aggregates. Dave's middle order finishing was a feature of many of our wins and his nagging medium pacers at the end of the innings held opposition batting in low gear. Dave Thompson gave us great consistency in the middle order and his slips catching was as always outstanding. Interrupted seasons due to injury and unavailability for Al Beattie, Ed Petrie, John Pym and Paul Wines affected the consistency at the top of our batting order. Rising stars and youthful team members Tony Hargraves, Warwick Gard and Jamie Cooper all showed flashes of brilliance in their opening year's cricket with Lane Cove. Tony's 55* against Hornsby was a standout innings. Joe Scarcella and Murray Holmes also contributed to the batting on occasions and Ken Fletcher's contribution after Christmas at the top of the order was a real find.

Richard Pym again showed great consistency with the new ball and continued to show why all opposition sides enjoy playing against him. Steve James's first season with the team saw him produce some fine spells and added considerable spark to our new ball attack. Joe Scarcella and Greg Robinson again produced productive spells of bowling with the new ball. Jamie Cooper's medium pacers added some variety to the attack and his all round skills were an asset to the team. Mike Gregg's accurate spin bowling was a feature in our wins and his ability to bowl tight overs at the finish frustrated the opposition. Lee Frankish, Tony Hargraves and James Caldwell produced good spells of spin with limited opportunity.

Wicket keeping as ever in Masters is a great sacrifice on the body and we thank Ken Fletcher, Al Beattie, Ed Petrie, Geoff Verco and most importantly John Dettmann for their contributions. In general our fielding improved this season with some of the new recruits raising the standard for the rest of the team.

Our thanks also go to Greg Gard, Michael Callanan, Vince Watt, Norm McCoy, Andrew Koch, Steve Green and Michael White for all contributing their skill and expertise when called upon. A big thank you to Murray Holmes for managing the many emails, organising the practice, and all the cash out on the short term money market. Lane Cove Masters Blues has a fine tradition of playing great competitive yet social cricket in the Masters competition. This great tradition from one of the foundation clubs in the Masters competition is in good hands and this tradition is set to continue.

Ed Petrie / Dave Treweek / Lee Frankish / Richard Pym / Murray Holmes

Masters Report – White:

Another successful season for the Lane Cove White team; just falling short of winning the competition for the second year running. Once again, Sean McElduff was our best batsman, with 272 runs at 68 and Matt Glascott our best bowler with 26 wickets at 11.6.

Derek Borg

		<u>Inn</u>	<u>NO</u>	<u>100</u>	<u>50</u>	<u>Ducks</u>	H/S	Runs	<u>Ave</u>	<u>Catch</u>	<u>Stump</u>
S	McEldruff	9	5	0	0	0	42*	272	68.00	1	0
G	Spratt	10	3	0	1	1	53*	228	32.57	3	0
R	Gorman	9	3	0	0	0	42	200	33.33	1	0
M	Glascott	9	3	0	0	0	31	168	28.00	2	0
J	Osbourne	9	2	0	0	0	43*	168	24.00	4	0
D	Borg	7	2	0	1	1	60*	158	31.60	3	0
Α	Szabo	9	2	0	0	1	43*	146	20.86	2	0
Р	Nicholson	10	2	0	0	1	40	121	15.13	0	0
M	Shelton	4	0	0	0	0	26	62	15.50	0	0
Ν	Joannides	7	2	0	0	1	24	53	10.60	1 / 1 wk	1
F	Malloy	6	2	0	0	0	13	45	11.25	1	0
J	Palamara	1	0	0	0	0	27	27	27.00	0	0
Т	Ryan	6	2	0	0	0	6*	27	6.75	0	0
M	Best	4	1	0	0	3	14*	14	4.67	5 wk	1
Р	Best	1	0	0	0	0	7	7	7.00	0	0
Н	Best	1	0	0	0	0	4	4	4.00	0	0
R	Rutherford	1	0	0	0	0	2	2	2.00	0	0

		<u>O</u>	M	Runs	Wickets	<u>5 w l</u>	<u>10 w M</u>	<u>Ave</u>	<u>Best</u>	<u>Strike</u>	Econ
M	Glascott	79	9	302	26	0	0	11.62	4/23	18.23	3.82
S	McEldruff	53	7	170	13	1	0	13.08	6/24	24.46	3.21
J	Osbourne	46.2	3	204	9	0	0	22.67	3/28	30.89	4.40
G	Spratt	43	3	189	9	0	0	21.00	4/11	28.67	4.40
Р	Nicholson	52	8	227	5	0	0	45.40	2/65	62.40	4.37
R	Gorman	26	3	93	4	0	0	23.25	2/8	39.00	3.58
R	Rutherford	10.1	1	42	3	0	0	14.00	2/18	20.33	4.13
M	Shelton	14	1	65	2	0	0	32.50	1/20	42.00	4.64
F	Malloy	40	5	136	2	0	0	68.00	1/18	120.00	3.40
Ρ	Best	1.3	0	7	1	0	0	7.00	1/7	9.00	4.67
Н	Best	4	0	23	1	0	0	23.00	1/23	24.00	5.75



Brian Scott (far left) became a Legend of Shires Inductee this year. Congratulations Brian!



Damian Tim Naughton, tremendously talented, finally receiving the recognition he deserves.

APPENDIX

CLUB RECORDS

OFFICE BEARERS OF THE CLUB

PRESIDENT:

H.C. Catt	1982-1985	A. Harris
J.W. Tomlin	1985-1989	P.Bullock
A.B. Campbell	1989-1990	B.A. Scott
H.R. Alder	1990-1992	P.W. Watkins
M.M. Wilson	1992-1996	B.A. Scott
J.B. Hollander	1996-1999	I. Green
J.F. Dettmann	1999-2000	A.Kelleher
	2000-	J.F. Lloyd
	J.W. Tomlin A.B. Campbell H.R. Alder M.M. Wilson J.B. Hollander	J.W. Tomlin 1985-1989 A.B. Campbell 1989-1990 H.R. Alder 1990-1992 M.M. Wilson 1992-1996 J.B. Hollander 1996-1999 J.F. Dettmann 1999-2000

HONORARY SECRETARY:

1904-1908	W.J. Hanley	1973-1974	A.R. Emmett
1908-1909	C.R. Cornwell	1974-1975	A.C. Cunningham
1909-1912	W.J. Turner	1975-1976	A.R. Emmett
1912-1914	R.H. Henniker	1976-1978	A.C. Cunningham
1914-1915	G.R. Dettmann	1978-1981	D.C. Magarey
1915-1919	W.J. Turner	1981-1982	R.A. Blakeney
1919-1922	G.R. Dettman	1982-1985	D. Harris
1922-1927	C.L. Fox	1985-1986	E. Petrie
1927-1929	J.B. Stack	1986-1988	P. Sherwood
1929-1933	E.L. Tyler	1988-1990	P.W. Watkins
1933-1934	G.R. Dettmann	1990-1991	S. Evershead
1934-1935	A.S. Luke	1991-1992	I. Fairall
1935-1938	G.R. Dettmann	1992-1993	B. Bennett
1938-1940	M.M. Wilson	1993-1995	J. Hill
1940-1942	J.B. Hollander	1995-1999	I. Fairall
1942-1946	M.M Wilson	1999-2000	T. Shilton
1946-1961	J.B. Hollander	2000-2001	B. Richardson
1961-1966	J.F. Dettmann	2001-2002	C. Granger
1966-1968	A.R. Emmett	2002-2005	S. Flynn
1968-1970	K.D. Wark	2005-2006	G. Sundstrom
1970-1973	P.J. Rickey	2006-2007	J.D. Harpham
	•		*

HONORARY TREASURER:

1000 1015	A D. C. 1.11	1075 1070	D 4 C 44
1908-1915	A.B. Campbell	1975-1978	B.A. Scott
1915-1937	H.J. Scope	1978-1982	N. Dettmann
1937-1940	E.L. Tyler	1982-1984	B.A. Scott
1940-1941	J.B. Slack/G. Humphries	1984-1985	P. Bullock
1941-1942	M. Salier	1985-1986	D. Harris
1942-1946	F.S. Hendy	1986-1991	K. Best
1946-1948	J. Dolman	1991-1993	M. Tulich
1948-1961	J. F. Dettmann	1993-1994	M. Staples
1961-1968	G.S. Pownall	1994-1995	J. Hayes
1968-1969	S.W. Emmett	1995-2000	G. Imhoff
1969-1970	I.D. Chalmers	2000-2004	J. Sharp
1970-1973	J. Gilbert	2004-2005	B. Hood
1973-1974	B. Flemming/J. Goff	2005-2006	J.D. Harpham
1974-1975	J. Goff	2006-	C. Granger

JUVENILE SECRETARY:

1981-1982	A. Kelleher	1991-1992	P. Watkins
1982-1985	G. Schaper/R.A. Blakeney	1995-1998	J. Hayes
1985-1987	R.A. Blakeney	1998-2003	R. Weber
1987-1988	J.McCormick	2003-	J. Lloyd
1988-1990	M Hood		•

LIFE MEMBERS:

1923	W.J. Turner*	1975	R.N. McIlwraith*
1931	P. J. Dettmann*	1976	A.C. Cunningham*
1932	G.R. Dettmann*	1976	J.R. Mullins*
1935	H. J. Scope*	1981	R.M. Metzler*
1935	A.B. Campbell*	1982	R.A. Blakeney*
1942	H.R. Alder*	1983	R.E. Pym Snr*
1945	S.A. Butcher*	1991	B.A. Scott
1947	M.M. Wilson*	1994	K. Best
1948	H. Hiddilston*	1999	G. Samuelson*
1954	J.B. Hollander MBE*	2002	J. French
1955	J.F. Dettmann*	2002	J. Lloyd
1972	I. Hidlleston*	2003	J. Hayes
		2005	P.Fellows

Lane Cove Cricket Club Premierships Municipal & Shires

1st GRADE	2 nd GRADE	3 rd GRADE
1923-24	1940-41	1969-70
1925-26	1948-49	1970-71
1926-27	1960-61	1973-74
1927-28	1962-63	
1938-39	1968-69	
1939-40	1969-70	
1945-46	1988-89	
	2005-06	
4 th GRADE	FRANK GRAY	METRO SHIELD
	2006-07	

4000 RUNS

Name:	Inn	N.O	H.S	Agg	Avge
J.F.Dettmann	621	52	195	12,995	22.84
R.M. Metzler	588	102	157	12,375	25.46
I. Hiddleston	407	34	152*	9,262	24.83
J.B. Hollander	380	54	148	9,050	27.76
K. Best	337	57	116	8,109	28.96
C.A. Burgess	383	16	113	7,260	19.78
S.A. Butcher	279	19	169	6,181	23.77
J.K. French	317	33	99	5,801	20.43
J. Lloyd	299	17	158	5,774	20.48
A.B. Campbell	153	24	177	5,335	41.36
P.K. Fitzgerald	257	27	145	5,172	22.49
T. Beattie	226	29	152*	5,079	25.78
G. Samuelson	264	18	118	4,584	18.63
B.C. Wall	159	11	188	4,473	30.22
D. Naughton	173	19	144	4,417	28.68
D. Treweek	217	30	105	4,229	22.61
H. Simmons	177	12	142	4,160	25.21
B. Hood	214	21	225	4,048	20.97

400 WICKETS

Name:	Overs	Maidens	Runs	Wickets	Avge
J.F. Dettmann	3,608	338	14,752	1,011	14.59
B. A. Scott	5745.4	1211	18,921	942	20.09
J. Dolman	2,539	268	8,665	836	10.36
G.R. Dettmann	2,303	236	9,395	738	12.73
A.C. Cunningham	2,012	198	8,647	528	16.38
H. Kallas	2,350	583	7,641	507	15.07
T. Cunningham	1,839	272	6,580	471	13.97
P. Preston	2,293	403	7,469	464	16.10
R.E. Pym Snr	1,580	213	6,098	420	14.52
P. Wilson	1,738	268	7,422	414	17.93

50 DISMISSALS BY A WICKETKEEPER

Name:	Caught	Stumped	Total
A. Emmett	110	49	159
K. Wark	108	49	157
P. Ginns	125	18	143
K. Best	104	11	115
G. Moorhead	108	10	118
S. Flynn	89	19	108
R. Frazer	76	26	102
P.J. Fitzgerald	85	16	101
P.K. Fitzgerald	86	15	101
A. Kelleher	104	1	105
P. Brett	79	3	82
A. Arkey	61	18	79
T. Naughton	66	7	73
D.R. Magarey	55	6	61
J. Gray	50	10	60
H.J. Clark	26	27	53

MOST RUNS IN A SEASON

A.B. Campbell 1,012 runs 1923-24

MOST WICKETS IN A SEASON

G.R. Dettmann 106 wickets 1930-31

HIGHEST INDIVIDUAL SCORE

B Hood 225 runs, 5th Grade 1996-97

MOST RUNS IN "A" SHIRE

	Inn	NO	HS	Agg	Average
J B Hollander	371	53	148	8,723	27.43

CENTURY IN EACH INNINGS OF A MATCH

A B Campbell 104 not out and 103 not out 1931-32

HIGHEST TOTAL BY A TEAM

A Shire vs Epping 602 runs 1936-37

L	F	C(λD	n	D٨	DTN	JFD	SHIF	•
г	L P.		JΚ	.,	$\mathbf{r}_{\mathbf{A}}$	KI	N P. K	эпи	-

D C Reid (165) and C L Fox (163) 276 runs 1925-26

MOST DISMISSALS BY A WICKETKEEPER IN A SEASON

A. Kelleher - 40 1997-98

MOST CATCHES BY A FIELDSMAN

C Burgess	17 catches	C Shire	1963-64
J R Mullins	18 catches	C & S	1966-67
D Naughton	25 catches	1 st Grade and U24's	2004-05

MOST CENTURIES IN A SEASON

I Russell 5 A Shire 1965-66

RECORD PARTNERSHIPS CLUB

* Den	otes not o	ut ** De	enotes unb	oroken		
1st	273	M Punch	175	A Southcott	124*	2004-05
2nd	276	D Reid	165	C Fox	163	1925-26
3rd	186	R Huxley	112	A Harris	94	2001-02
4th	256**	P Sherwood	161*	J Pym	107*	1984-85
5th	263	J Hollander	148	R Metzler	138	1956-57
6th	156	T Hall	90*	P Wilkins	62	1996-97
7th	205	T Beattie	152*	T Cunningham	72	1967-68
8th	129	R Metzler	88	E Browne	55	1954-55
9th	111	A Maxwell	167	S Willoughby	22	2005-06
10th	112	P Wilson	73	W Sinclair	26*	1966-67
RECO	ORD PAR	TNERSHIPS IN A	A SHIRE			
1st	221	A Murphy	122	K Best	103*	1984-85
2nd	276	D Reid	165	C Fox	163	1925-26
3rd	186	R Huxley	112	A Harris	94	2001-02
4th	256**	P Sherwood	161*	J Pym	107*	1984-85
5th	263	J Hollander	148	R Metzler	138	1956-57
6th	153	B Sheidow	127	C Fox	53	1930-31
7th	148**	T Beattie	91*	P Wilson	59*	1970-71
8th	129	R Metzler	88	E Browne	55	1954-55
9th	77	G Dettmann	48*	C Cane	46	1930-31
10th	112	P Wilson	73	W Sinclair	26*	1966-67

RECORD F	Ά	١R	Τ	ľ	N	E	R	S	F	H	P	S	Ι	N	В	S	Н	П	RI	Е
----------	---	----	---	---	---	---	---	---	---	---	---	---	---	---	---	---	---	---	----	---

REC	ORD PA	RTNERSHIPS	IN B SHIRE						
1st	273	M Punch	175	A Southcott	124*	2004-05			
2nd	174	C McKay	113	I Davidson	78	2004-05			
$3^{\rm rd}$	159	P Flemming	101	P Ginns	59*	1991-92			
4^{th}	134	B Fleming	129*	I Coupland	45	1972-73			
5 th	149	J Colgan	102	J Pogonoski	63	1996-97			
6^{th}	136	G Wark	75	J Dettmann	51	1969-70			
7^{th}	205	T Beattie	152*	T Cunningham	72	1967-68			
8^{th}	89	P Ginns	56	M Mitchell	68*	1991-92			
9 th	105**	M Stone	68*	C Robertson	43*	2004-05			
10^{th}	92	J Gordon	70	S Tyrell	26*	1991-92			
RECORD PARTNERSHIPS IN C SHIRE									
1 st	193	J Lloyd	158	J Lees	66	2002-03			
2^{nd}	202	J Lloyd	126	A Krishnaswamy	85	2002-03			
3^{rd}	149	P Rickey	92	S Edwards	54	1969-70			
4 th	207**	G Breusch	116*	A Kelleher	100*	1980-81			
5 th	178	T Beattie	125*	N Dettmann	66	1979-80			
6^{th}	153	C Burgess	113	P Rickey	54	1964-65			
7^{th}	133	J Fellows	95	C Burgess	81	1964-65			
8^{th}	81	P Sherwood	90	R Chard	18*	1973-74			
9 th	111	A Maxwell	167	S Willoughby	22	2005-06			
10^{th}	75*	M. Cain	70*	K. Perske	16*	1998-99			
REC	RECORD PARTNERSHIPS D SHIRE								

1^{st}	149	P Miller	151	B Knowles	20	1984-85
2^{nd}	92	D Chadwick	66	G Schaper	46	1983-84
3 rd	178	K Clarke	120	G Scott	103*	2006-07
4 th	162	B McVicar	103	R Maclaine	52*	1984-85
5 th	195	B Dibden	102*	A Vaughan	101*	2002-03
6 th	156	T Hall	90*	P Wilkins	62	1996-97
7^{th}	112	A Maxwell	61*	T Naughton	57	2005-06
8 th	77	J Mills	22	R Gobee	43*	1992-93
9 th	53	P Wilkins	37	M Tzikas	12*	1992-93
10^{th}	69	R Metzler	77*	A Szabo	44	1982-83

HAT TRICKS

These do not appear to have been recorded before 1930 but since then are:

G R Dettmann	A Shire	1935-36
J N Campbell	A Shire	1939-40
J F Dettmann (twice)	B Shire	1940-41
J Norton	B Shire	1940-41
J M Emmingham	C & S	1946-47
W Magson	B Shire	1946-47
J F Dettmann	A Shire	1948-49
J Dolman (twice)	A Shire	1948-49
F Manc	C & S	1949-50
J F Dettmann	A Shire	1951-52
B Ames	Gordon B	1953-54
R E Pym (Snr)	B Shire	1955-56
G Lind	Gordon A	1955-56
A Cunningham	B Shire	1956-57
W Duff	A Shire	1956-57
J Currie	B Shire	1956-57
R Hinwood	B Shire	1957-58
W Duff	A Shire	1957-58
H Kallas	B Shire	1960-61
P Chilton	C & S	1961-62
J F Dettmann	B Shire	1962-63
J R Mullins H Garvan	C & S C & S	1962-63 1962-63
T Cunningham	A Shire	1962-63
E B Miles	C & S	1964-65
B Temple-Smith	C & S	1964-65
T Beattie	A Shire	1966-67
J Blaikie	A Shire	1966-67
T Cunningham	B Shire	1966-67
D Jones	C Shire	1966-67
S Edwards	Gordon A	1967-68
P Wilson	A Shire	1969-70
J McIlwraith	Gordon A	1970-71
T Beattie	A Shire	1970-71
K Olliver	C & S	1971-72
H Kallas	A Shire	1972-73
L Carter	C Shire	1975-76
H Kallas	A Shire	1976-77
D Harris	B Shire	1980-81
B McVicar	A Shire	1981-82
B McVicar	D Shire	1984-85
J Wallace	D Shire	1991-92
M Skipper	4 th Grade	1995-96
A Dodds	4 th Grade	2002-03
I Davidson	2 nd Grade	2004-05
O Fisher	4 th Grade	2004-05
C Robertson	3 rd Grade	2006-07

The hat tricks by J F Dettmann in 1951-52 against Burwood (6 for 3) and 1962-63 against Sutherland (8 for 24) and in 1969-70 by P Wilson against Roseville consisted of four wickets with successive balls.

The hat tricks by J F Dettmann and "Peter" Norton in 1940-41 were in the same innings.

500 RUNS IN A SEASON

1923-24	A B Campbell	1012	1962-63	J Potter	698
1924-25	A B Campbell	582	1962-63	I Hiddilston	582
1925-26	C L Fox	658	1964-65	B Gunn	654
1926-27	D C Reid	658	1964-65	J Dettmann	535
1926-27	A Campbell	654	1964-65	R Metzler	511
1926-27	N V Smith	607	1964-65	I Russell	527
1927-28	A B Campbell	616	1965-66	I Russell	816
1927-28	L Jacob	577	1965-66	J French	517
1928-29	S A Butcher	603	1966-67	I Russell	607
1930-31	A B Campbell	721	1966-67	R Metzler	626
1931-32	A B Campbell	665	1966-67	J Goff	513
1932-33	B C Sheidow	507	1967-68	J French	593
1932-33	B C Wall	558	1967-68	I Russell	509
1933-34	H Simmons	757	1968-69	I Russell	633
1934-35	B C Wall	612	1968-69	L Frankish	501
1935-36	H R Alder	503	1970-71	P Fitzgerald	544
1936-37	B C Wall	662	1977-78	K Best	590
1937-38	G Andrews	607	1980-81	F Paterson	524
1940-41	J F Dettmann	698	1980-81	G Breusch	610
1942-43	M Salier	659	1984-85	B McVicar	751
1942-43	B C Wall	503	1984-85	J Pym	621
1947-48	J B Hollander	513	1984-85	K Best	578
1949-50	J F Dettmann	648	1986-87	D McLean	662
1951-52	I Hiddilston	539	1988-89	D Stepto	542
1952-53	R M Metzler	647	1990-91	R McEvilly	512
1952-53	J B Hollander	517	1992-93	G Easy	565
1953-54	R M Metzler	693	1993-94	A Kelleher	533
1955-56	J B Hollander	513	1993-94	D Johnson	526
1955-56	G Haddon	5879	1993-94	H Macdonald	569
1956-57	I Hiddilston	517	1997-98	C. Wiseman	651
1956-57	J B Hollander	742	1997-98	C. Granger	505
1957-58	I Hiddilston	649	2001-02	D. Naughton	527
1957-58	J Dettmann	507	2002-03	J. Lloyd	603
1957-58	C Burgess	617	2004-05	D. Naughton	535
1958-59	I Hiddilston	631	2005-06	C Granger	542
1960-61	R Metzler	571	2005-06	D.Naughton	535
1961-62	R Metzler	508	2005-06	A Maxwell	512
1962-63	I Hiddilston	584	2006-07	C Granger	583
				C	

300 RUNS IN A FRANK GRAY SEASON

2004-05	D Naughton	376	
2005-06	P Brett	311	
2006-07	D Naughton	535	Frank Gray Shires Record

50 WICKETS IN A SEASON

1923-24	G R Dettmann	80	1949-50	J Dettmann	57
1923-24	L Bloomfield	65	1949-50	J Dolman	75
1923-24	H Scope	55	1950-51	J Dolman	79
1924-25	N H Fox	54	1951-52	J Dolman	70
1924-25	H W Fraser	63	1951-52	J Dettmann	55
1924-25	G R Dettmann	56	1952-53	J Dolman	50
1927-28	G R Dettmann	63	1953-54	R Hinwood	50
1927-28	L Jacob	70	1956-57	R Hinwood	50
1928-29	G R Dettmann	66	1957-58	R Hinwood	54
1930-31	G R Dettmann	106	1957-58	W Duff	50
1930-31	W Grant	50	1958-59	A Cunningham	50
1930-31	A Murray	56	1961-62	W Duff	50
1931-32	C Murray	64	1966-67	R Pym (Jnr)	50
1932-33	G R Dettmann	65	1966-67	P Wilson	54
1932-33	C Murray	62	1967-68	P Wilson	62
1933-34	A McClintock	51	1969-70	P Wilson	59
1934-35	R Potts	51	1969-70	T Cunningham	69
1935-36	G R Dettmann	91	1975-76	M Fitzgerald	60
1935-36	R Butcher	56	1975-76	A Harris	55
1938-39	J Campbell	95	1976-77	A Cartwright	51
1938-39	J Dolman	53	1976-77	W Massey	50
1939-40	J Campbell	95	1977-78	B Scott	50
1940-41	J F Dettmann	69	1984-85	B McVicar	70
1940-41	J H Norton	51	1997-98	C. Wiseman	50
1940-41	F S Hendy	68	1999-2000	T.Holt	52
1945-46	J Dolman	70	2002-03	P. Cruden	50
1945-46	J Dolman	63	2002-03	S. Lees	53
1948-49	J Dettmann	62			

20 WICKETS IN A FRANK GRAY SEASON

2004-05	B Richardson	22	
2004-05	T Holt	20	
2006-07	M Mackenzie	29	Frank Gray Shires Record

BEST BOWLING

There have been 93 recorded instances of bowlers taking seven wickets in an innings. Of these, the best were Lionel Bloomfield (7-7 in 1923-24), Bruce Ames (7-9 in 1953-54) and Dick Pym (7-19 twice in one game in 1965-66) and Ian Fairall (7-27 in 1990-91 & 7-9 in 1994-95).

H J Scope 10 for 21 C & S 1917-18 9 WICKETS IN AN INNINGS W Bryan 9 for 17 B Shire 1957-58 I Nash 9 for 27 D Shire 1995-96 T Holt 9 for 54 1st Grade 2002-03 8 WICKETS IN AN INNINGS 8 WICKETS IN AN INNINGS B C Wall 8 for 65 A Shire 1933-34 G Andrews 8 for 38 B Shire 1933-34 G R Dettmann 8 for 19 A Shire 1935-36 G Starke 8 for 50 A Shire 1935-36 G R Dettmann 8 for 63 A Shire 1935-36 G R Dettmann 8 for 37 A Shire 1935-36 R E Pym 8 for 17 Gordon A 1954-55 G Lind 8 for 30 Gordon A 1955-56 J Mottee 8 for 68 B Shire 1955-56
W Duff 9 for 31 B Shire 1961-62 W Bryan 9 for 17 B Shire 1957-58 I Nash 9 for 27 D Shire 1995-96 T Holt 9 for 54 1st Grade 2002-03 8 WICKETS IN AN INNINGS 8 WICKETS IN AN INNINGS B C Wall 8 for 65 A Shire 1933-34 G Andrews 8 for 38 B Shire 1933-34 G R Dettmann 8 for 19 A Shire 1935-36 G Starke 8 for 50 A Shire 1935-36 G R Dettmann 8 for 63 A Shire 1935-36 G R Dettmann 8 for 37 A Shire 1935-36 R E Pym 8 for 17 Gordon A 1954-55 G Lind 8 for 30 Gordon A 1955-56 J Mottee 8 for 68 B Shire 1955-56
W Bryan 9 for 17 B Shire 1957-58 I Nash 9 for 27 D Shire 1995-96 T Holt 9 for 54 1st Grade 2002-03 8 WICKETS IN AN INNINGS 8 EVAIL 8 for 65 A Shire 1933-34 G Andrews 8 for 38 B Shire 1933-34 G R Dettmann 8 for 19 A Shire 1935-36 G Starke 8 for 50 A Shire 1935-36 G R Dettmann 8 for 63 A Shire 1935-36 G R Dettmann 8 for 37 A Shire 1935-36 R E Pym 8 for 17 Gordon A 1954-55 G Lind 8 for 30 Gordon A 1955-56 J Mottee 8 for 68 B Shire 1955-56
I Nash 9 for 27 D Shire 1995-96 T Holt 9 for 54 1st Grade 2002-03 8 WICKETS IN AN INNINGS 8 1933-34 B C Wall 8 for 65 A Shire 1933-34 G Andrews 8 for 38 B Shire 1933-34 G R Dettmann 8 for 19 A Shire 1935-36 G Starke 8 for 50 A Shire 1935-36 G R Dettmann 8 for 63 A Shire 1935-36 G R Dettmann 8 for 37 A Shire 1935-36 R E Pym 8 for 17 Gordon A 1954-55 G Lind 8 for 30 Gordon A 1955-56 J Mottee 8 for 68 B Shire 1955-56
T Holt 9 for 54 1st Grade 2002-03 8 WICKETS IN AN INNINGS B C Wall 8 for 65 A Shire 1933-34 G Andrews 8 for 38 B Shire 1933-34 G R Dettmann 8 for 19 A Shire 1935-36 G Starke 8 for 50 A Shire 1935-36 G R Dettmann 8 for 63 A Shire 1935-36 G R Dettmann 8 for 37 A Shire 1935-36 R E Pym 8 for 17 Gordon A 1954-55 G Lind 8 for 30 Gordon A 1955-56 J Mottee 8 for 68 B Shire 1955-56
8 WICKETS IN AN INNINGS B C Wall 8 for 65 A Shire 1933-34 G Andrews 8 for 38 B Shire 1933-34 G R Dettmann 8 for 19 A Shire 1935-36 G Starke 8 for 50 A Shire 1935-36 G R Dettmann 8 for 63 A Shire 1935-36 G R Dettmann 8 for 37 A Shire 1935-36 R E Pym 8 for 17 Gordon A 1954-55 G Lind 8 for 30 Gordon A 1955-56 J Mottee 8 for 68 B Shire 1955-56
B C Wall 8 for 65 A Shire 1933-34 G Andrews 8 for 38 B Shire 1933-34 G R Dettmann 8 for 19 A Shire 1935-36 G Starke 8 for 50 A Shire 1935-36 G R Dettmann 8 for 63 A Shire 1935-36 G R Dettmann 8 for 37 A Shire 1935-36 R E Pym 8 for 17 Gordon A 1954-55 G Lind 8 for 30 Gordon A 1955-56 J Mottee 8 for 68 B Shire 1955-56
B C Wall 8 for 65 A Shire 1933-34 G Andrews 8 for 38 B Shire 1933-34 G R Dettmann 8 for 19 A Shire 1935-36 G Starke 8 for 50 A Shire 1935-36 G R Dettmann 8 for 63 A Shire 1935-36 G R Dettmann 8 for 37 A Shire 1935-36 R E Pym 8 for 17 Gordon A 1954-55 G Lind 8 for 30 Gordon A 1955-56 J Mottee 8 for 68 B Shire 1955-56
G R Dettmann 8 for 19 A Shire 1935-36 G Starke 8 for 50 A Shire 1935-36 G R Dettmann 8 for 63 A Shire 1935-36 G R Dettmann 8 for 37 A Shire 1935-36 R E Pym 8 for 17 Gordon A 1954-55 G Lind 8 for 30 Gordon A 1955-56 J Mottee 8 for 68 B Shire 1955-56
G R Dettmann 8 for 19 A Shire 1935-36 G Starke 8 for 50 A Shire 1935-36 G R Dettmann 8 for 63 A Shire 1935-36 G R Dettmann 8 for 37 A Shire 1935-36 R E Pym 8 for 17 Gordon A 1954-55 G Lind 8 for 30 Gordon A 1955-56 J Mottee 8 for 68 B Shire 1955-56
G Starke 8 for 50 A Shire 1935-36 G R Dettmann 8 for 63 A Shire 1935-36 G R Dettmann 8 for 37 A Shire 1935-36 R E Pym 8 for 17 Gordon A 1954-55 G Lind 8 for 30 Gordon A 1955-56 J Mottee 8 for 68 B Shire 1955-56
G R Dettmann 8 for 63 A Shire 1935-36 G R Dettmann 8 for 37 A Shire 1935-36 R E Pym 8 for 17 Gordon A 1954-55 G Lind 8 for 30 Gordon A 1955-56 J Mottee 8 for 68 B Shire 1955-56
G R Dettmann 8 for 37 A Shire 1935-36 R E Pym 8 for 17 Gordon A 1954-55 G Lind 8 for 30 Gordon A 1955-56 J Mottee 8 for 68 B Shire 1955-56
R E Pym 8 for 17 Gordon A 1954-55 G Lind 8 for 30 Gordon A 1955-56 J Mottee 8 for 68 B Shire 1955-56
G Lind 8 for 30 Gordon A 1955-56 J Mottee 8 for 68 B Shire 1955-56
J Mottee 8 for 68 B Shire 1955-56
DE 11 0.0 00 100 100 100 100 100 100 100 1
P Fellows 8 for 25 A Shire 1960-61
J F Dettmann 8 for 24 B Shire 1962-63
G Dawson 8 for 65 C Shire 1966-67
P Wilson 8 for 79 A Shire 1966-67
P Wilson 8 for 38 A Shire 1969-70
P Wilson 8 for 80 A Shire 1969-70
W Edwards 8 for 32 Gordon A 1969-70
K Chard 8 for 42 C Shire 1972-73
T Dagg 8 for 66 C Shire 1972-73
T Cunningham 8 for 53 C Shire 1973-74
D Eade 8 for 38 C & S 1974-75
K Birdsall 8 for 17 C Shire 1975-76
J Jeffrey 8 for 63 C Shire 1975-76
J H Dettmann 8 for 45 C Shire 1975-76
D Eade 8 for 22 C & S 1975-76
D Eade 8 for 40 C & S 1975-76
R Massey 8 for 67 C Shire 1976-77
B Scott 8 for 40 C Shire 1977-78
H Kallas 8 for 58 A Shire 1978-79
K Chard 8 for 48 C Shire 1979-80
R Bruun 8 for 59 C Shire 1985-86
B Bennett 8 for 48 B Shire 1990-91
A Hejtmanek 8 for 36 D Shire 1991-92
G. Sanderson 8 for 52 Gordon C Grade 1996-97
S. Lees 8 for 43 D Shire 2002-03
M.Mackenzie 8 for 32 U24s 2006-07

13 OR MORE WICKETS IN A MATCH

R E Pym (Snr)	14 for 38	C Shire	1965-66
H J Scope	14 for 41	A Shire	1923-24
B Scott	14 for 100	C Shire	1977-78
G. Sanderson	14 for ?	5 th Grade GDJCA	1996-97
K Chard	13 for 13	C Shire	1972-73
A Chapman	13 for 74	Gordon Juniors	1965-66
A Hejtmanek	13 for 93	D Shire	1991-92
G. Sanderson	14 for 98	Gordon C Grade	1996-97
T. Holt	13 for 89	A Shire	2002-03

BATSMEN WHO HAVE BATTED THROUGH INNINGS

1923-24	C.L. Fox	(B)	79*	v Lane Cove A
1931-32	A.B. Campbell	(A)	104*	v Western Suburbs
1931-32	H. Simmons	(B)	104*	v Balmain
1933-34	A.B. Campbell	(A)	115*	v Burwood
1936-37	H. Simmons	(A)	112*	v Ryde
1995-96	A. Ashe	(D)	48*	v Auburn

MORE THAN 50 CATCHES (EXCLUDING WICKET KEEPING)

Before 1948-49 these were not recorded and since then, in some years, the catching statistics have been omitted from team records. The following figures show the number of catches actually credited to each player, the figures in the middle column being the number of seasons in which the players played but for which no catching record is available.

JF Dettmann	13	149	P Rickey	0	64
RM Metzler	6	141	G Pownall	2	63
I Hiddilston	11	125	J Hill	1	62
BA Scott	0	116	R McIlwraith	1	62
JR Mullins	7	114	T Holt	0	62
CA Burgess	6	105	H Kallas	2	61
L. Arambewela	0	102	JB Hollander	11	60
D Naughton	0	99	B Hood	0	60
J Lloyd	0	98	H Garvan	7	58
T Cunningham	1	94	K Chard	0	58
P Preston	2	91	D. Treweek	0	58
A Cunningham	3	89	P Wilson	2	57
JH Dettman	0	88	G Schaper	0	56
K Best	0	86	D Harris	0	56
JK French	4	85	G Humphries	0	56
T Beattie	1	75	R Rickey	0	56
A Cartwright	0	71	G Samuelson	5	54
T Pearce	2	69	J Goff	1	53
I Russell	1	66	C McKay	0	50

BATSMEN WHO HAVE SCORED 150 IN AN INNINGS

B Hood	5 th	225
B McVicar	D	197
J F Dettmann	В	195
K Levy	GA	189
B C Wall	A	188
A B Campbell	A	177
D Johnson	C	176
M Punch	2 nd Grade	175
S A Butcher	A	169
I Russell	A	167
A Maxwell	3 rd Grade	167
H MacDonald	GC	166
D C Reid	В	165
H Van Heerdon	2 nd Grade	164*
C L Fox	В	163
P Sherwood	A	161*
S Williams	C	161*
J Lloyd	C	158
R M Metzler	В	157
B C Wall	A	155
D C Redi	A	154
J F Dettmann	В	153*
I Hiddilston	A	152*
I Russell	A	152*
T Beattie	A	152*
R M Metzler	A	151
P Miller	D	151

TEAN	SCORES	OVED	400
I H.A VI	SCURES	OVER	400

1936-37	A	v Epping	602	(180 minutes)
1927-28	A	v St George	474	
1931-32	В	v Ryde	430	
1936-37	В	v N Districts	410	(9 wickets)
2002-03	C	v S Districts	402	(4 wickets)
2004-05	2^{nd}	v Lindfield	406	(4 wickets)

FASTEST CENTURIES

1948-49	M Wilson	CS	100	v Barker Old Boys	28 minutes
1952-53	C A Burgess	WK	106	v Wanderers	36 minutes
2006-07	D Naughton	1^{st}	100*	v Georges River	34 balls

BATSMEN WHO HAVE SCORED 1,000 RUNS IN A SEASON

1920-21	A B Campbell	CS	1031
1923-24	A B Campbell	A	1012

25 OR MORE DISMISSALS IN A SEASON BY A WICKET-KEEPER

Date	Name	Grade	Catches	Stumpings	Dismissals
2006-07	T Naughton	$1^{st} / U24$	38	6	44
1997-98	A Kelleher	1 st	40	0	40
1995-96	P Fleming	$1^{st}/2^{nd}$	30	2	32
2002-03	P Brett	$1^{st}/2^{nd}/U24$	29	1	30
1996-97	A Kelleher	1 st	29	0	29
2001-02	S Flynn	$1^{st}/2^{nd}/U24$	26	3	29
2005-06	T Naughton	$2^{nd}/3^{rd}/4^{th}/U24$	28	1	29
1971-72	P K Fitzgerald	A	21	7	28
2004-05	P Brett	$1^{st}/U24$	27	1	28
1951-52	R McGrath	A	17	10	27
1991-92	S Corcoran	D	21	5	26
1972-73	P K Fitzgerald	A	23	3	26
1996-97	G Moorhead	4^{th}	25	1	26
1995-96	G Moorhead	4^{th}	25	1	26
2003-04	P Brett	1^{st} / U24	25	1	26
1931-32	G Shaw	A	12	13	25
1983-84	K Best	A	20	5	25
1993-94	P Rayner	GC	21	4	25

INDIVIDUAL CENTURIES

Since the beginning of the Shires competition in the 1923-24 season 257 have been recorded. In the following list, the legend is:

A (1st) Shire B (2nd) Shire C (3rd) Shire D (4th) Shire	(A) (1st) (B) (2nd) (C) (3rd) (D) (4th)	Gordon District A Grade Gordon District B Grade Gordon District B Reserve Gordon District C Grade Willoughby-Kuringai Asso Northern Suburbs Cricket City & Suburban Not Out	(GC) ociation (WK)
A B Campbell A B Campbell C L Fox A B Campbell C L Turner	A A A B	177 151 140 100 124	v Gordon v Gordon v Petersham
1924-25 A B Campbell D C Reid A Collins	A A B	123* 107 108	
1925-26 H J Scope D Chidgey D C Reid C L Fox R Brodie	A A B B	110 108* 165 163 141	
1926-27 D C Reid A B Campbell H J Scope	A B B	154 113 113	
H Buckley A B Campbell R Brodie L Jacob N Smith	A A A B B	133* 131 102* 115 108	
1929-30 C L Turner L J Tayler	A B	115 117*	

1020 21			
1930-31 B C Sheidow	A	109*	v Petersham
	A	112*	
A B Campbell B C Sheidow	A	127	v Waverley v Gordon
	A		v Gordon
A B Campbell H F Simmons	A B	106	
пгышыны	Ь	102	
1931-32			
A B Campbell	A	104*	v Western Suburbs
A B Campbell	A	103*	v Western Suburbs
H F Simmons	В	104*	v Balmain
F Tomlin	B	103*	v Ryde
L J Tayler	Ā	117	v Glebe
H R Alder	A	104	v North Districts
F Tomlin	В	119	v Ryde
-		-	, J
1932-33			
L J Tayler	A	104	v North Districts
S A Butcher	A	103	v St George
H F Simmons	В	107	v Ryde
1933-34			7 . 1
B C Wall	A	155	v Ryde
B C Wall	A	132	v St George
A B Campbell	A	115*	v Burwood
H F Simmons	В	142	v Balmain
C F Rowley	В	120	v Balmain
H F Simmons	В	119	v North Districts
H F Simmons	В	116	v St George
H F Simmons	В	102	v Mosman
1934-35			
B C Wall	A	118	v St George
B C Wall	A	101*	, 50 300180
N Henniker	В	103	
1935-36			
H R Alder	A	137	v Randwick
1936-37		100	
B C Wall	A	188	v Epping
S A Butcher	A	169	
F A Limbert	A	142	v Epping
H F Simmons	A	112*	v Ryde
B C Wall	A	108	v Epping
A F M Pratt	A	104	v Epping
E Burge	В	127*	
C F Rowley	В	114*	
G Stalgis	В	100	

1937-38			
V Taylor	В	106	v Lindfield
G Andrews	В	106	v Lindfield
V Taylor	В	105	v Lindfield
G Andrews	В	104	
N Fisher	В	100	
1938-39			
B C Wall	A	101	
1939-40			
J B Hollander	A	136	
E Burge	A	124	
E Burge	A	103	
H F Simmons	A	100	
1940-41	_	40.5	
J F Dettmann	В	195	v Ryde
J F Dettmann	В	126	v Epping
J F Dettmann	В	105	v Manly
10.11.10			
1941-42		1 0 0 ds	.
I Hiddilston	A	100*	v Epping
1943-44			
M Saliera	٨	100*	
	A		
S A Butcher	Α	100*	
1946-47			
F Loughlan	В	107*	v Lindfield
A Drewitt-Smith	В	100*	v University
J Fox	CS	108*	v Old Aloysians
JIOA	CB	100	V Old Albysialis
1948-49			
H R Thorton	В	125*	v Epping
H R Thorton	В	107	v Burwood
S A Butcher	CS	113	v Bui wood
M Wilson	CS	100	v Barker Old Boys
IVI WIISOII	CS	100	v Barker Old Boys
1949-50			
S M Dunn	A	145	v Roseville
J F Dettmann	A	104	v Roseville
A Fellows	В	139*	v Lindfield
A Leggatt	В	114	v Lindfield
	2	111	, mindivid
1950-51			
J B Hollander	A	118	v Roseville
		110	. =====

Page 68

1951-52			
J B Hollander	A	138	
R M Metzler	WK	112	v Roseville
R M Metzler	WK	106	v Artarmon Vets
K W Wictziei	WK	100	V Artainion VCts
1952-53			
C A Burgess	WK	106	v Wanderers
L Clark	WK	106	v Chatswood
1953-54			
M Jones	В	128	v Ryde
R M Metzler	GA	114	v Artarmon Vets
R M Metzler	GA	108	v Roseville
R M Metzler	GA GA	107	v Wanderers
K W Wetziel	UA	107	v wanderers
1954-55			
G Haddon	GA	107	v Methodists
B Ames	N	101	v Clifton
1955-56			
R M Metzler	A	114	v Sutherland
J B Hollander	A	109	v Ryde
J B Hollander	A	101	v Lindfield
F Dew	В	134*	v Ryde
G Haddon	GA	101*	v Tey de
G Haddon	G/1	101	
1956-57		1.50%	n
I Hiddilston	A	152*	v Roseville
J B Hollander	A	148	v Roseville
R M Metzler	A	138	v Roseville
J F Dettmann	A	102	v Bexley
J B Hollander	A	100*	v Roseville
A Willis	В	101	v Auburn
R M Metzler	A	151	v Roseville
1957-58			
I Hiddilston	A	114	v Burwood
I Hiddilston	A	111*	v Canterbury
C A Burgess	В	106	v Canterbury
C II Buigess	Б	100	v Cantorbary
1958-59			
P K Fitzgerald	A	145	v Roseville
I Hiddilston	A	125	v Rosevine v Burwood
J F Dettmann	A A	103*	
J P Demiaili	Α	103.	v Uni Technology
1959-60	_		
J F Dettmann	В	153*	v Pennant Hills
R M Metzler	В	125	v Bexley
G S Pownall	В	118	v Sutherland

1960-61			
G Samuelson	Α	126	v Canterbury
P K Fitzgerald	A	120	v Sutherland
R A Potts	В	114*	v Sutherland
R M Metzler	В	108	v Epping
R M Metzler	В	100*	v Ryde
I Hiddilston	A	102	v Ryde
M Samuelson	В	112	v Canterbury
R A Potts	В	109	v Ryde
1962-63			
J G Potter	A	112	v Burwood
J G Potter	A	106	v Epping
J A Ward	A	103*	v Pennant Hills
B Gunn	A	101	v Auburn
R A Jones	В	123	v Bexley
R M Metzler	В	105	v Ryde
R A Jones	В	100*	v Auburn
1963-64			
I Hiddilston	A	116	v Ryde
I Hiddilston	Α	108	v Canterbury
M Samuelson	В	104	v Canterbury
J F Dettmann	В	102*	v Roseville
B Andrews	CS	111*	v Willoughby
1964-65			
I Hiddilston	A	123	v Roseville
B Gunn	A	117	v Sutherland
P Wilson	A	113	v Ryde
B Gunn	A	112	v Bexley
B Gunn	A	102*	v Epping
B Gunn	A	101	v Lindfield
J F Dettmann	В	143	v Bexley
D Field	В	132	v Lindfield
C A Burgess	C	113	v Epping
1965-66			
R Radford	A	118	v Auburn
I Russell	A	137	v Ryde
I Russell	A	125*	v Pennant Hills
I Russell	A	108	v Bexley
I Russell	A	106	v Sutherland
I Russell	A	102	v Lindfield
K Levy	GA	189	v Mosman
I Chalmers	GA	103	v Roseville
J K French	CS	100*	v Manly Vets

1966-67 I Russell R M Metzler R Radford S Follington A Cutler G Wark	A B B CS CS CS	167 157 125 137 110 103	v Roseville v Epping v Auburn v Manly Vets v Manly Vets v Uni of NSW
T Beattie C A Burgess P Rickey J Goff R Radford	A B C GA CS	152* 103 100 141 108	v Sutherland v Ryde v Manly v Artarmon Vets v Mosman
1968-69 I Russell I Russell L Frankish	A A B	119 110 103	v Pennant Hills v Roseville v Uni of NSW
1969-70 P McCann R Radford G Wark P McCann	A B B C	104 124 100 113*	v Auburn v Burwood v Roseville v Epping
1970-71 P McCann T Pearce T Beattie R McIlwraith	A A A	102 106 103 101*	V Lindfield v Burwood v Epping v Ryde
1972-73 B Fleming R Rickey P K Fitzgerald	B B CS	129* 113* 104	v Epping v Epping v Waverley
1973-74 R Rickey T Beattie	A A	131 102	v Canterbury v Pennant Hills
1977-78 C Logan K Best T Pearce A Swan G Ball	A A B C C	111 101 106 124 101*	v Wentworthville v Bexley v Lindfield v South Districts v Lindfield

1978-79 P J Fitzgerald	A	119*	v Macquarie Uni
1979-80 A O'Neill T Beattie	B C	103* 125*	v Roseville v Canterbury
1 Boutto	C	120	Vealiteroury
1980-81 F Paterson	A	125*	y Doyloy
F Paterson	A	109	v Bexley v Macquarie Uni
F Paterson	A	105*	v Lindfield
R Howard	В	108	v Pennant Hills
M Scully	C	104*	v Warringah
G Breusch	C	116*	v Canterbury
A Kelleher	С	100*	v Canterbury
1981-82			
R Maclaine	A	101	v Macquarie Uni
A O'Neill	A	100*	v Canterbury
M Mitchell	В	109	v Epping
J Matthews	A	114	v Wentworthville
J Pym	A	104	v Bexley
1983-84			
S Ross	В	,100*	v Macquarie Uni
D Treweek	C	104	v Lindfield
	-		
1984-85			
P Sherwood	A	161*	v Pennant Hills
A Murphy	A	122	v Canterbury
A Murphy	A	114*	v Lindfield
J Pym	A	107*	v Pennant Hills
K Best	A A	103* 102*	v Canterbury
J Pym M Scully	C	102	v Epping v Epping
B McVicar	D	197	v Epping v Auburn
P Miller	D	151	v Baulkham Hills
B McVicar	D	113	v Epping
B McVicar	D	103	v Epping
1985-86			
R McEvilly	В	118	v Macquarie Uni
1986-87			
D McLean	A	135	v Roseville
K Best	A	116	v Strathfield
S Ross	В	128*	v Canterbury
S Williams	C	161*	v Lindfield
D McLean	D	131*	v Epping
			11 0

1987-88 J McCormick	D	109	v Epping
J Howarth D Stepto D Stepto D Stepto	B B B	107* 103* 103 102	v Bexley v Pennant Hills v Lindfield v Bexley
1989-90 J Marinovich	C	100	v Strathfield
1990-91 L Della D McLean A McLean B Bennett K Buckley D Treweek P K Fitzgerald	A A B C C D	130 127 104* 102 106* 100*	v Canterbury v Epping v Lindfield v Strathfield v Epping v Pennant Hills v Strathfield
1991-92 S Roberts P Lloyd P Dodd P Flemming K Phillips	A B B D	100 131* 111 101 123	v Canterbury v Roseville v Baulkham Hills v Strathfield v Pennant Hills
1992-93 P Campbell K Best P Campbell M Tulich	A A A C	131 102* 101 115	v Pennant Hills v Lindfield v Baulkham Hills v Pennant Hills
A Kelleher D McLean D Johnson A Roberts D Johnson D Treweek A Love G Easy R Gobee H McDonald H McDonald	A A C C C D D D D G G G G C G C C C C C C C	143 101 176 103* 101 105 103 101 100 166 101	v Holroyd v Auburn v Lindfield v Hackers

1994-95			
J Lloyd	В	129	v Auburn
P Flemming	В	100	v Baulkham Hills
G Easy	C	129	v Auburn
P Rayner	D	119	v Holroyd
,			J
1995-96			
A Kelleher	1^{st}	115	v Auburn
D Stepto	1 st	100	v Epping
M Wood	$3^{\rm rd}$	119*	v Bexley
J Christodoulakis	4 th	131	v Baulkham Hills
G Brown	$4^{ ext{th}}$	140	v Macquarie Uni
A Ashe	$4^{ ext{th}}$	111	v Auburn
A Wood	4 th	114	v Macquarie uni
P Mogan	GC	105*	v Roseville
1 1/108411	ge.	100	, 100 0 , 1110
1996-97			
M Cook	2 nd	125	v Epping
J Colgan	2 nd	102	v Macquarie Uni
A Wood	2 nd	100*	v Baulkham Hills
J Pogonoski	3 rd	135*	v Bexley
J Twomey	3 rd	120*	v Auburn
C Brown	4 th	137	v Baulkham Hills
T Hall	$4^{ ext{th}}$	116*	V SES
B Hood	GC	225	V Lindfield
1997-98			
S Rogers	GC	116	West Pymble Colts
S Rogers	GC	100	Forest Old Boys
H McDonald	GC	101	Forest Old Boys
C Granger	3 rd	117	Pennant Hills
1998-99			
R McEvilly	1^{st}	106*	Roseville
P Campbell	2^{nd}	104	Lindfield
G Paul	4^{th}	145	Macquarie Uni
S Myers	U/24's	117*	Roseville
2000-01			
J Lloyd	1 st	116	Pennant Hills
H McDonald	4^{th}	114	Holroyd
2001 02			
2001-02 P. Huylov	1 st	112	Worringah
R Huxley A Southcott	2^{nd}	113	Warringah Macquaire Uni
	$\frac{2}{4^{ ext{th}}}$	120	Macquaire Uni Strathfield
S Stewart	4	120	Suaumeia

2002-03 H Van Heerdon T Hinton J Lloyd J Lloyd B Dibden A Vaughn L Hardy B Habgood	2 nd 2 nd 3 rd 3 rd 4 th 4 th GBR	164* 104 158 129 102* 101* 111* 101	Epping Lindfield Southern Districts Epping Auburn Auburn Kirribilli Old Ignatians
2003-04 G Sundstrom R McEvilly B Hood J Hinton	2^{nd} 2^{nd} 2^{nd} 2^{nd}	118 106 102 100*	Roseville Macquarie Uni Pennamt Hills Burwood
2004-05 D Naughton A Harris D Naughton M Punch A Southcott C McKay A Southcott I Davidson S Lees	1st $1st$ $1st$ $2nd$ $2nd$ $2nd$ $3rd$ GB GB	131 114* 110 175 124* 113 102* 134* 107	Southern Districts Lindfield Georges River Lindfield Lindfield Georges River Southern Districts North Shore CC West Pymble
2005-06 D Naughton A Maxwell K Clarke B Hood	1 st 3 rd 4 th 4 th	144 167 117 102*	Burwood South Sydney Roseville Georges River
2006-07 D Naughton C McKay C Granger K Clarke G Scott D Webb	1 st 2 nd 3 rd 4 th 4 th	100* 114* 144 120 103* 139*	Georges River Georges River South Sydney Southern Districts Southern Districts Lindfield

TROPHIES

CLUBMAN AWARD

1966-67	J Goff
1967-68	J Goff, P Wilson
1968-69	No award
1969-70	T Cunningham
1970-71	R Rickey
1971-72	T Beattie
1972-73	H Kallas, M Thomas
1973-74	R Rickey
1974-75	H Kallas
1975-76	A Harris
1976-77	A Harris
1977-78	B Scott
1978-79	R Blakeney
1979-80	A Kelleher
1980-81	A Harris, G Schaper
1981-82	M Mitchell
1982-83	M Metzler
1983-84	M Hallman, M Scully
1984-85	P Bullock, M Scully
1985-86	J Hill
1986-87	D Treweek, J McCormick
1987-88	K Best
1988-89	M Mitchell, P Watkins
1989-90	K Best, P Watkins
1990-91	M Mitchell, J Lloyd
1991-92	I Fairall
1992-93	B Scott
1993-94	J Hill
1994-95	J Hayes, J Lloyd
1995-96	J Lloyd
1996-97	I Green
1997-98	J Hayes
1998-99	J Lloyd & R. Weber
1999-00	N/A
2000-01	B Hood
2001-02	S Flynn & C Robertson
2002-03	M Mackenzie
2003-04	C Whitney
2004-05	S Myers
2005-06	G Sundstrom
2006-07	G Boyle
	-

THE CLUB CRICKETER AWARD

1979-80 1980-81 1981-82 1982-83 1983-84 1984-85 1984-85 1985-86 1986-87 1987-88 1098-89 1989-90 1099-91 1099-92 1099-93 1099-94 1099-95 1099-97 1099-97 1099-98 1099-99 1099-900 1099-99 1099-900 1099-99 1099-900 1099-99 1099-900 1099-	1978-79	K Best
1980-81 F Paterson 1981-82 K Best 1982-83 J Pym 1983-84 K Best 1984-85 J Pym 1985-86 B Scott, L Arambewela 1986-87 D McLean 1987-88 L Arambewela 1988-89 M Mitchell, D Stepto 1989-90 K Best 1990-91 R McEvilly 1991-92 S Roberts 1992-93 A McLean, D McLean 1993-94 A Kelleher 1994-95 I Green 1995-96 A Kelleher 1996-97 S Sloane 1997-98 C Wiseman 1999-2000 S Myers 2000-01 D Grant 2001-02 D Naughton 2002-03 J Lloyd, P. Cruden, S. Lees 2003-04 S Dunn 2004-05 D Naughton J Bates		
1981-82 K Best 1982-83 J Pym 1983-84 K Best 1984-85 J Pym 1985-86 B Scott, L Arambewela 1986-87 D McLean 1987-88 L Arambewela 1988-89 M Mitchell, D Stepto 1989-90 K Best 1990-91 R McEvilly 1991-92 S Roberts 1992-93 A McLean, D McLean 1993-94 A Kelleher 1994-95 I Green 1995-96 A Kelleher 1996-97 S Sloane 1997-98 C Wiseman 1998-99 P Campbell 1999-2000 S Myers 2000-01 D Grant 2001-02 D Naughton 2002-03 J Lloyd, P. Cruden, S. Lees 2003-04 S Dunn 2004-05 D Naughton J Bates		
1982-83 J Pym 1983-84 K Best 1984-85 J Pym 1985-86 B Scott, L Arambewela 1986-87 D McLean 1987-88 L Arambewela 1988-89 M Mitchell, D Stepto 1989-90 K Best 1990-91 R McEvilly 1991-92 S Roberts 1992-93 A McLean, D McLean 1993-94 A Kelleher 1994-95 I Green 1995-96 A Kelleher 1996-97 S Sloane 1997-98 C Wiseman 1999-2000 S Myers 2000-01 D Grant 2001-02 D Naughton 2002-03 J Lloyd, P. Cruden, S. Lees 2003-04 S Dunn 2004-05 D Naughton J Bates		
1983-84 K Best 1984-85 J Pym 1985-86 B Scott, L Arambewela 1986-87 D McLean 1987-88 L Arambewela 1988-89 M Mitchell, D Stepto 1989-90 K Best 1990-91 R McEvilly 1991-92 S Roberts 1992-93 A McLean, D McLean 1993-94 A Kelleher 1994-95 I Green 1995-96 A Kelleher 1997-98 C Wiseman 1998-99 P Campbell 1999-2000 S Myers 2000-01 D Grant 2001-02 D Naughton 2002-03 J Lloyd, P. Cruden, S. Lees 2003-04 S Dunn 2004-05 D Naughton J Bates		
1984-85 J Pym 1985-86 B Scott, L Arambewela 1987-88 L Arambewela 1988-89 M Mitchell, D Stepto 1989-90 K Best 1990-91 R McEvilly 1991-92 S Roberts 1992-93 A McLean, D McLean 1993-94 A Kelleher 1994-95 I Green 1995-96 A Kelleher 1996-97 S Sloane 1997-98 C Wiseman 1998-99 P Campbell 1999-2000 S Myers 2000-01 D Grant 2001-02 D Naughton 2002-03 J Lloyd, P. Cruden, S. Lees 2003-04 S Dunn 2004-05 D Naughton J Bates		5
1985-86 B Scott, L Arambewela 1987-88 L Arambewela 1988-89 M Mitchell, D Stepto 1989-90 K Best 1990-91 R McEvilly 1991-92 S Roberts 1992-93 A McLean, D McLean 1993-94 A Kelleher 1994-95 I Green 1995-96 A Kelleher 1997-98 C Wiseman 1998-99 P Campbell 1999-2000 S Myers 2000-01 D Grant 2001-02 D Naughton 2002-03 J Lloyd, P. Cruden, S. Lees 2003-04 S Dunn 2004-05 D Naughton J Bates		
1986-87 D McLean 1987-88 L Arambewela 1988-89 M Mitchell, D Stepto 1989-90 K Best 1990-91 R McEvilly 1991-92 S Roberts 1992-93 A McLean, D McLean 1993-94 A Kelleher 1994-95 I Green 1995-96 A Kelleher 1997-98 C Wiseman 1998-99 P Campbell 1999-2000 S Myers 2000-01 D Grant 2001-02 D Naughton 2002-03 J Lloyd, P. Cruden, S. Lees 2003-04 S Dunn 2004-05 D Naughton J Bates		•
1987-88 L Arambewela 1988-89 M Mitchell, D Stepto 1989-90 K Best 1990-91 R McEvilly 1991-92 S Roberts 1992-93 A McLean, D McLean 1993-94 A Kelleher 1994-95 I Green 1995-96 A Kelleher 1996-97 S Sloane 1997-98 C Wiseman 1998-99 P Campbell 1999-2000 S Myers 2000-01 D Grant 2001-02 D Naughton 2002-03 J Lloyd, P. Cruden, S. Lees 2003-04 S Dunn 2004-05 D Naughton 2005-06 J Bates		
1988-89 M Mitchell, D Stepto 1989-90 K Best 1990-91 R McEvilly 1991-92 S Roberts 1992-93 A McLean, D McLean 1993-94 A Kelleher 1994-95 I Green 1995-96 A Kelleher 1996-97 S Sloane 1997-98 C Wiseman 1998-99 P Campbell 1999-2000 S Myers 2000-01 D Grant 2001-02 D Naughton 2002-03 J Lloyd, P. Cruden, S. Lees 2003-04 S Dunn 2004-05 D Naughton J Bates		L Arambewela
1989-90 K Best 1990-91 R McEvilly 1991-92 S Roberts 1992-93 A McLean, D McLean 1993-94 A Kelleher 1994-95 I Green 1995-96 A Kelleher 1996-97 S Sloane 1997-98 C Wiseman 1998-99 P Campbell 1999-2000 S Myers 2000-01 D Grant 2001-02 D Naughton 2002-03 J Lloyd, P. Cruden, S. Lees 2003-04 S Dunn 2004-05 D Naughton 2005-06 J Bates		M Mitchell, D Stepto
1991-92 S Roberts 1992-93 A McLean, D McLean 1993-94 A Kelleher 1994-95 I Green 1995-96 A Kelleher 1996-97 S Sloane 1997-98 C Wiseman 1998-99 P Campbell 1999-2000 S Myers 2000-01 D Grant 2001-02 D Naughton 2002-03 J Lloyd, P. Cruden, S. Lees 2003-04 S Dunn 2004-05 D Naughton 2005-06 J Bates	1989-90	, .
1992-93 A McLean, D McLean 1993-94 A Kelleher 1994-95 I Green 1995-96 A Kelleher 1996-97 S Sloane 1997-98 C Wiseman 1998-99 P Campbell 1999-2000 S Myers 2000-01 D Grant 2001-02 D Naughton 2002-03 J Lloyd, P. Cruden, S. Lees 2003-04 S Dunn 2004-05 D Naughton 2005-06 J Bates	1990-91	R McEvilly
1993-94 A Kelleher 1994-95 I Green 1995-96 A Kelleher 1996-97 S Sloane 1997-98 C Wiseman 1998-99 P Campbell 1999-2000 S Myers 2000-01 D Grant 2001-02 D Naughton 2002-03 J Lloyd, P. Cruden, S. Lees 2003-04 S Dunn 2004-05 D Naughton 2005-06 J Bates	1991-92	S Roberts
1994-95 I Green 1995-96 A Kelleher 1996-97 S Sloane 1997-98 C Wiseman 1998-99 P Campbell 1999-2000 S Myers 2000-01 D Grant 2001-02 D Naughton 2002-03 J Lloyd, P. Cruden, S. Lees 2003-04 S Dunn 2004-05 D Naughton 2005-06 J Bates	1992-93	A McLean, D McLean
1995-96 A Kelleher 1996-97 S Sloane 1997-98 C Wiseman 1998-99 P Campbell 1999-2000 S Myers 2000-01 D Grant 2001-02 D Naughton 2002-03 J Lloyd, P. Cruden, S. Lees 2003-04 S Dunn 2004-05 D Naughton 2005-06 J Bates	1993-94	A Kelleher
1996-97 S Sloane 1997-98 C Wiseman 1998-99 P Campbell 1999-2000 S Myers 2000-01 D Grant 2001-02 D Naughton 2002-03 J Lloyd, P. Cruden, S. Lees 2003-04 S Dunn 2004-05 D Naughton 2005-06 J Bates	1994-95	I Green
1997-98 C Wiseman 1998-99 P Campbell 1999-2000 S Myers 2000-01 D Grant 2001-02 D Naughton 2002-03 J Lloyd, P. Cruden, S. Lees 2003-04 S Dunn 2004-05 D Naughton 2005-06 J Bates	1995-96	A Kelleher
1998-99 P Campbell 1999-2000 S Myers 2000-01 D Grant 2001-02 D Naughton 2002-03 J Lloyd, P. Cruden, S. Lees 2003-04 S Dunn 2004-05 D Naughton 2005-06 J Bates	1996-97	S Sloane
1999-2000 2000-01 2001-02 D Grant 2002-03 J Lloyd, P. Cruden, S. Lees 2003-04 S Dunn 2004-05 D Naughton J Bates	1997-98	C Wiseman
2000-01 D Grant 2001-02 D Naughton 2002-03 J Lloyd, P. Cruden, S. Lees 2003-04 S Dunn 2004-05 D Naughton 2005-06 J Bates	1998-99	P Campbell
2001-02 D Naughton 2002-03 J Lloyd, P. Cruden, S. Lees 2003-04 S Dunn 2004-05 D Naughton 2005-06 J Bates	1999-2000	S Myers
2002-03 J Lloyd, P. Cruden, S. Lees 2003-04 S Dunn 2004-05 D Naughton 2005-06 J Bates	2000-01	D Grant
2003-04 S Dunn 2004-05 D Naughton 2005-06 J Bates	2001-02	D Naughton
2003-04 S Dunn 2004-05 D Naughton 2005-06 J Bates	2002-03	•
2005-06 J Bates	2003-04	
	2004-05	D Naughton
2006-07 S Hunter	2005-06	J Bates
	2006-07	S Hunter

THE HIDDILSTON MEMORIAL SHIELD

1985-86	B Bennett
1986-87	A McCormick
1987-88	L Taylor
1988-89	S Heher
1989-90	D Cook
1990-91	B Hood
1991-92	B Hood
1992-97	Not awarded
1997-98	C. McKay
1998-99	M. Eggert
1999-2000	T.McDonald
2000-01	M Mackenzie
2001-02	T McDonald
2002-03	S Dunn
2003-04	M Scott
2004-05	S Willoughby
2005-06	L Higgins
2006-07	M Dean

PLAYERS' PLAYER AWARD

2001-02 S Myers
2003-03 P Cruden
2003-04 S Dunn
2004-05 D Naughton
2005-06 T Holt
2006-07 B Scott

SHIRES AWARDS

2004-05	D Naughton	1 st Grade Captain of the Season
2004-05	D Naughton	Frank Gray Player of the Season
2005-06	T Holt	1 st Grade Player of the Season (joint)
2006-07	B Scott	Legend of Shires Cricket Inductee
2006-07	D Naughton	Frank Gray Player of the Season
2006-07	D Naughton	Player of the Frank Gray Final

ACCUMULATIVE STATISTICS

	NAME	INN	NO	RUNS	WKTS	RUNS	WK		ST		СТ
Α	Allan	7	4	132	7	224					1
D	Amin	9	1	58	4	178					0
Р	Anderson	9	2	38	16	365					1
J	Anstey	10	0	216	0	0					6
M	Arkinstall	14	1	175	0	0					8
Т	Armstrong	13	2	255	0	0					6
М	Atkinson	7	1	106	0	0	10	wk	2	st	0
Н	Bachmann	6	0	126	0	0	. •		_		0
J	Bachmann	25	0	333	26	581					2
P	Backhouse	33	3	413	71	1058	2	wk			6
J	Barker	85	12	582	11	359	4	wk			19
J	Barry	20	0	433	13	358	7	****			2
M	Barry	32	10	235	47	1119			1	st	18
J	Bates	49	8	902	118	1808			'	J.	15
T		49 46	2	602	1	142					6
	Bayliss	2		24							
I	Bellamy		1		0	70					0
C S	Bezer Bourne	32	12	231	77	1365					9
G		15	1	95	1	72	_	مايد			0
	Boyle	108	6	1252	31	738	5	wk			21
A	Bradshaw	15	1	328	6	246			_	- 4	2
Р	Brett	115	15	2242	0	1	79	wk	3	st	28
В	Brown	5	1	90	0	0					3
Α	Burns	2	0	51	0	0					0
В	Bye	3	0	40	3	84					1
Τ	Cachalia	22	1	311	1	29	5	wk	1	st	6
С	Camarsh	43	2	778	93	1396					18
S	Campbell	22	1	352	6	86					2
M	Cioni	1	0	1	0	0					0
J	Clarke	10	4	127	11	293					0
K	Clarke	65	3	1140	3	184	11	wk	2	st	9
T	Cole	1	0	6	0	0					0
S	Cox	7	1	28	8	161					1
Р	Cruden	14	1	259	50	657					6
Α	Cubbage	2	0	4	0	6					2
- 1	Davidson	85	15	1513	59	1382					35
Τ	Davoren	3	1	66	1	16					0
Н	De Jong	3	1	11	2	51					0
M	Dean	19	5	249	0	58					6
В	Dibden	18	1	439	8	150					2
Α	Dodds	72	19	946	144	2604					13
Τ	Dosen	6	1	10	0	5					1
Α	Douglass	24	6	255	0	25					3
S	Dunn	49	13	437	79	1764					7
N	Edwards	2	1	1	4	38					0
М	Eggert	_ 55	2	489	55	1642					10
В	Fillingham	18	3	202	0	0	23	wk	2	st	0
Ö	Fisher	40	2	669	43	1087			_		9
W	Fitzgerald	11	1	228	2	155					0
S	Flynn	81	11	868	6	31	89	wk	19	st	0
S	Forbes	2	0	22	1	49	55		10		1
C	Frankish	19	4	47	15	411					3
J	. rankisii	13	7	71	10	-T					J

											Tuge /)
I	Frankish	11	0	76	7	148					3
F	French	1	0	36	0	0					0
В	Fuller	24	3	221	0	7	13	wk			7
W	Gard	1	1	52	0	0					0
Р	Gardner	9	1	32	6	220					1
Т	Gehrke	1	1	0	0	18					1
N	Gleeson	9	0	30	6	160					3
G	Gomes	4	1	23	3	46					6
Ä	Gordon	19	2	327	1	31					1
С	Granger	150	_ 16	2939	14	418	1	wk			42
L	Gray	4	1	37	4	152	•				2
М	Gregg	0	0	0	2	37					0
В	Gurrie	1	0	4	0	0					0
В	Habgood	37	1	857	10	318	9	wk			9
S	Halfacre	8	0	66	11	227					0
W	Hall	6	0	101	7	193					0
S	Harburgh	1	0	0	0	25					0
Ĺ	Hardy	52	4	1005	45	1018					14
Α	Harper	15	1	152	17	449					3
JD	Harpham	58	1	1011	2	46					11
JN	Harpham	26	7	321	14	382	12	wk			8
Α	Harris	48	3	1339	1	16					14
L	Higgins	17	1	130	14	498					6
R	Higgins	29	2	565	1	15					18
Α	Hawkins	16	0	64	0	0					1
M	Haywood	1	0	11	0	0					0
S	Herden	12	2	239	11	163					0
J	Hinton	86	10	1752	1	22					24
T	Hinton	45	1	676	5	163					10
В	Holland	27	0	493	6	188					1
M	Holmes	16	1	101	2	143					1
Р	Holmes	2	0	58	0	24					2
D	Holt	3	0	2	2	44					0
Ρ	Holt	10	3	17	6	115					0
Т	Holt	137	24	1889	298	5574					62
В	Hood	214	21	4048	7	191	12	wk	1	st	60
С	Hoskins	33	1	322	2	77					4
В	Hunt	10	1	121	5	214					6
S	Hunter	39	6	584	102	1643					15
Α	Hurley	5	1	147	4	93					0
R	Huxley	60	3	1381	37	880					18
D	Hyme	1	0	0	0	0					0
R	Hyme	1	0	0	0	0					0
G	Imhoff	68	27	308	129	2856					9
J	Kadwa	39	1	576	40	929					3
S	Karim	15	2	78	23	388					3
Ρ	Keating	9	1	78	6	211	1	wk			1
D	Kendrick	3	0	28	2	37					0
G	King	6	0	71	0	0					1
D	Kraus	2	0	27	0	26					0
Α	Krishnan	15	4	169	17	482					8
Α	Krishnaswamy	86	4	1576	0	22					25
Ρ	Langtry	73	31	436	89	1944					26
A	Lees	6	1	143	0	0					0
Ε	Lees	3	0	63	3	123					1
J	Lees	7	0	79	4	156					1

S	Lees	27	3	766	52	900					10
J	Lloyd	299	17	5774	8	302	6	wk			98
Н	MacDonald	204	14	2525	184	2169					18
M	Mackenzie	139	13	3033	164	3528					40
Α	Malik	8	3	34	4	108					2
Ρ	Mallyon	49	21	374	127	2132					14
S	Manley	4	0	97	8	119					2
Α	Maxwell	31	5	726	6	110	16	wk	4	st	11
Т	McDonald	52	10	434	65	1240					8
R	McEvilly	12	0	364	1	52					4
С	McKay	203	17	3723	15	437					50
Α	McKay	1	0	0	0	3					3
Α	Meggarity	8	1	16	8	231					0
L	Miletic	4	0	6	0	19					1
В	Millar	18	0	200	28	561					5
С	Miller	29	2	310	16	676					10
G	Minhas	3	1	10	2	52					1
ı	Minhas	5	0	29	7	164					0
G	Morrow	16	8	58	0	0					5
Ρ	Morrow	15	2	218	2	11	8	wk	2	st	0
Α	Mortimer	21	2	135	32	603					7
С	Myers	21	1	524	9	233					12
S	Myers	140	14	2314	142	3271					49
D	Nagy-Horty	6	1	68	8	255					1
D	Naughton	173	19	4417	126	2109					99
Т	Naughton	32	9	349	0	0	66	wk	7	st	0
Α	Noonan	17	0	197	0	0					3
Т	O'Malley-Jones	4	1	31	1	14					0
Ν	Ogden	10	1	108	18	317					6
Ν	Papastamatis	5	0	82	1	47					1
G	Pasche	2	0	0	0	22					1
J	Paske	2	1	4	0	28					0
J	Pattanayak	11	1	337	12	269					4
Ε	Petrie	1	0	11	0	0					0
ı	Phelps	23	1	313	6	100					2
J	Phillips	1	0	14	3	30					0
D	Plank	7	1	10	7	232					1
В	Poder	58	12	279	56	1524					2
D	Poder	11	2	224	7	139					4
Α	Power	3	1	126	3	88					0
Κ	Pradeep	9	1	107	14	291					1
С	Preston	13	2	78	17	363					2
В	Priest	7	1	144	0	22					0
М	Punch	9	0	244	12	142					3
R	Pym (Jnr)	20	7	192	22	661					3
Р	Rayner	30	3	602	42	975					7
S	Reddy	11	0	160	5	48	3	wk	2	st	3
В	Richardson	120	19	1172	238	4888					38
S	Rickard	15	2	214	7	261					3
Ν	Rindani	6	1	88	0	0					0
Р	Ritchie	4	0	53	7	120					0
С	Robertson	99	33	586	151	3848					19
M	Robinson	20	2	150	14	674					5
S	Rogers	72	4	899	21	529					5
S	Rowe	25	3	441	37	692					11
Н	Roxburgh	3	0	41	0	0					0

N	Sabine	44	10	283	74	1696					10
G	Sansom-Sherwill	20	4	58	3	76					1
M	Sawyer	2	0	41	0	11					1
Т	Scarfe	1	0	51	0	40					1
G	Schaeffer	0	0	0	0	0					1
В	Scott	395	138	2939	942	18921	•	le			116
G	Scott	8	3	293	0	0	2	wk			6
M Y	Scott Sharif	10 2	2 0	233 44	4 1	183 24					4 0
J	Sharp	103	3	1288	6	103			2	st	11
N	Sharples	7	0	54	8	210			2	Ů.	1
T	Shilton	1	0	14	0	0					0
D	Shotten	1	0	5	1	43					0
J	Singh	8	2	70	13	285					5
R	Skinner	26	1	351	4	85					9
S	Sloan	2	0	24	1	27					0
Α	Smith	4	0	76	4	91					1
M	Smith	14	3	205	0	0	9	wk	6	st	0
Α	Southcott	77	6	1570	3	35					27
S	Spencer	25	7	272	60	1228					5
G	Squadrito	2	0	15	0	20					0
S	Stewart	86	14	1147	93	2265					20
M S	Stone Stuart	32 2	4	677 17	1 0	64 0					19 1
S	Sundar	2	0 0	35	0	23					1 0
G	Sundstrom	120	8	1908	11	303					26
N	Swan	1	0	1	0	0					0
J	Symonds	1	0	14	0	0					0
Т	Tait	24	9	256	36	816					11
0	Tatham	1	0	0	0	27					0
D	Taylor	44	5	575	0	0	30	wk	8	st	0
D	Thompson	1	0	74	0	0					0
В	Tompsett	72	5	885	5	215	3	wk			25
Р	Tompsett	9	1	40	11	358					0
В	Tolj –	17	6	36	33	58					1
D	Toms	26	0	485	3	44	6	wk			6
М	Turner	27	1	314	20	771 70					0
H H	Twomey Van Heerden	18	0	454	2	78					3
А	Varkey	16 34	2 1	526 626	1	11 65					1 2
S	Varkey	34 45	5	626 541	1 1	159					9
A	Vaughan	26	6	407	21	790					2
J	Verco	19	3	78	0	0	10	wk	2	st	2
	Walters	1	0	22	0	0			_		0
М	Wamsteeker	1	0	0	1	30					0
J	Warn	8	5	27	6	203					4
M	Warren	26	1	479	0	0					3
Α	Watkins	13	0	170	12	335					2
Ν	Way	60	11	770	4	64	13	wk			10
D	Webb	22	1	691	0	10					8
L	White	1	0	0	0	0					0
M	White	1	0	9	0	6					0
С	Whitney	42	10	686	81	1457					18
G S	Willoughby	2	1	10	0	73	00	مايير	_	O.+	0
5 T	Willoughby	30 45	2 17	401 180	0	0 1200	23	wk	2	st	1
I	Willoughby	45	17	189	52	1209					14

J	Woodhams	12	7	47	12	354	3
В	Wright	74	4	1411	3	154	20
0	Young	3	1	54	0	0	1



Steve Flynn: 100 keeping dismissals *and* a six wicket haul.

SEASON 2006/07 JUNIOR CLUB REPORTS

Under 9 Bradman

This was almost everyone's first season of "real cricket" and the boys were full of enthusiasm for the opening game. 1st up was a local derby against another Lane Cove Team, and a close win. Reality set in a little over the coming few weeks, when we started playing more experienced sides with older boys. This only spurred on the boys who set about training with gusto and after the Christmas break came back with increased vigour and ability.

Some wonderful all-round team efforts led to a final scorecard of, played 15, won 8, Lost 7, which for a team of mostly 7 year olds in their first season was a wonderful effort.

Credit must also be given to our highly motivated coaching staff and an excellent group of parents, who kept the boys spirits up through the tough games and kept their feet on the ground when the wins started to come. If there is not a future Australian Test player in this team, then I am no judge of cricket...

Awards:

Best Batsmen: William Bremner
Best Bowler: William Woodrow

Best Fieldsman: Aden Imhof
Spirit of Cricket: Nathan Barnes
Most Improved: Hamish Johnstone
Manager: Martin Barnes
Coach: Dan Woodrow
Assistant Coach: Simon Lake
Assistant Coach: David Boyd

Martin Barnes



Lane Cove U9 Bradman

Under 9 Clarke

U9 Clarke had a successful season losing only 2 games. For most of the boys this compared favourably to their experience the previous season playing also for U9 Clarke where only 2 games were won. All boys attacked their cricket very enthusiastically and many excellent performances ensued. There was some excellent fielding with plenty of catches and run-outs and positive talk urging on team-mates. The award winners were:

Spirit of Cricket - Luke O'Brien - Luke proved in his first season of cricket to be a great boost to the team. His enthusiasm and positive talk helped ensure the boys were always on their toes and doing their best.

Best Fielder - Lachlan Bennetts - Lachlan has always been a fine catcher of the ball and took several this season including a match winner proving the saying that "catches win matches"

Best Bowler - Max Magee - Max bowled some ferocious spells of fast bowling underpinning the importance of batsmen wearing helmets in U9 cricket

Best Batsman - Harry Timms - Harry took best bowler last season and this season with only 1 wicket against his name managed to average over 200 runs!

Most Improved - Eden Leontarou - the most important award of all goes to Eden who showed a lot of focus this season and made great progress with his cricket including good statistics with the bat and the ball.

Some further awards were made: James Middleton for best knowledge of fielding positions; Max Phelps for an outstanding wicketkeeping performance; Lachlan McGrath for best catch (recorded in the match report as "taken before his brain had a chance to engage") and Boston Fawkes the dual awards of best "overseas skiing stack during Xmas break" and the most improved bowler with no runs taken off him in the 2nd half of the season.

The other players: Jack Codling; Harry Quirk; Aled Morris and Charlie Knight should also feel very proud of their efforts and achievements this year as a part of such a successful team.

Matthew Middleton

Under 9 Hussey

Lane Cove Hussey under 9's joined together for their first year of match cricket. We started with terrific enthusiasm and a large number of no balls. However during the season the enthusiasm never dampened and the no balls delivered started to reduce as we became much more competitive. By the end of the season we had won 4 games in total. The last two games were thrillers, we lost our second last match of the season by 1 run and then the following week were able to clinch victory in a similar fashion ending the season on a high. All players gave their best effort and had lots of fun.

Best Batsman – Nick Jansz – 58 runs for the season, great hitter of the 4.

Best Bowler – Ethan Price – Highest wicket taker with 8 for the season, wonderful clean bowling and line and length.

Most Improved – Oliver Morris – Huge improvement in both batting and bowling, forming an excellent batting partnership with James Pope.

Best Fielder – Jonathan Oakley – Took 2 catches, contributed to several run outs and was always keen to run down the ball and slide to save a four (to get as dirty as possible)

Spirit of Cricket – James Pope – Always extremely enthusiastic, encouraging to team mates and ready with all the gear, and happy to share.

Helen Bakewell



Lane Cove U9 Hussey



Lane Cove U9 Lee

Under 9 Lee

October saw the formation of Lane Cove Lee under 9s, a squad of 15 boys - half of them 8 year olds and half of them 7 year olds - only one whom had any previous experience in under 9s cricket. Some could bat a little, some could bowl a little, a few could do both and all of them needed help in some areas except enthusiasm, which abounded. With the arrival of sky blue shirts and blue hats, we suddenly looked and acted like a team that was ready to play and took to the field.

By March, fourteen rounds later, we had transformed into a unit in which every boy had greatly improved their own technique, aptitude and attitude to the game of cricket and were part of a team characterised by supporting each other and enjoying the game. We lost more than we won over the season - although we did win a few - and like all teams where winning didn't always come easily, we savoured our special moments and performances.

Matthew Rootsey, our Best Bowler, conceded only 2.75 runs per over for the entire season, took wickets and was unlucky to have a couple of chances dropped. Angus Dowey, our Best Batsman, engaged in the partnerships that yielded the most fours, the most runs and the highest averages over the entire season and Ethan Merrick, our Best Fieldsman, pulled off some spectacular run-outs and was always available to attack the ball in the field. Hard work, practice and perseverance saw Sam Braham, our Most Improved, improve every aspect of his game and finish the year as one of our best overall performers and Matthew Toomey received our Spirit of Cricket award as the player who consistently, indeed without fail, showed all of us that treating the opposition and the game with the same respect as you show your own team has its own rewards in your enjoyment of the game.

We were wonderfully supported by many parents and friends at all locations from St.Ives to Mosman , with no shortage of Scorers , umpiring assistants , equipment handlers and coffee suppliers . Miles Toomey and Alan Bailes coached into the boys an appreciation of the game as well as a development of technique and laid a strong foundation for seasons to come for each team member. A special thanks to John Lloyd for his guidance and support and to John Walsh for his excellent co-ordination for our under 9s season.

Greg Unwin

Under 9 Ponting



Lane Cove U9 Ponting

Under 10 Gilchrist

This was a whole new game this season for the boys – a hard ball and walk when you're out!

Having said that, the boys adapted well, playing 17 games for 8 wins and 9 losses, but most losses were only by a few runs and sometimes when short of players. The skill level came on tremendously throughout the season, with all boys improving in all facets of the game.

Thanks to all the enthusiastic parents that helped score, umpire and support the boys throughout the season.

Awards:

Best Batsmen:

Best Bowler:

Best All-Round Player:

Spirit of Cricket:

Most Improved:

Manager:

Coach:

Luke Shallvey

Jackson Brislan

Jamie Szarbo

Michael Watt

Tom Ryan

Hugh Brislan

Vince Watt

Hugh Brislan

		Batting Summary						Fielding Bowling Summary Summary				Wicket Keeper Summary					
	Lane Cove U10 Gilchrist	Total Runs	No. of Outs	Average	6's	Max Score	No. of Innings	Summ Catches (not Wkt Kpr)	Run Outs	0	M	W	R	Ave Runs per Wkt	C	umma S	В
1	Jackson Brislan	110	5	22.00	0	16	15	2	3	31	4	13	83	6.38	0	0	0
2	Thomas Criniti	135	9	15.00	2	23	16	3	3	35	6	8	101	12.63	0	1	0
3	Marc Knight	128	9	14.22	1	27	16	1	1	32	5	8	118	14.75	0	0	0
4	Callum Riordan	52	6	8.67	0	13	14	0	0	33	1	8	110	13.75	0	0	0
5	Harry Ryan	40	13	3.08	0	8	15	0	1	30	0	5	123	24.60	0	0	0
6	Thomas Ryan	32	11	2.91	0	6	16	0	0	36.1	2	8	140	17.50	0	0	0
7	Luke Shallvey	177	7	25.29	1	30	15	0	1	31	7	4	90	22.50	3	0	0
8	Jamie Szabo	139	9	15.44	0	17	15	6	1	34	7	9	81	9.00	0	0	0
9	Michael Watt	66	11	6.00	0	9	15	5	2	38	7	12	128	10.67	0	0	0
10	Liam Donohue	70	13	5.38	0	20	15	0	0	30	5	8	118	14.75	0	0	0
11	Sam Johnston	13	4	3.25	0	6	6	2	0	15	0	2	55	27.50	0	0	0
12	Dylan Kit	4	2	2.00	0	2	3	0	0	12	0	1	61	61.00	0	1	0
	Sundries Wickets	42 99								Byes	& Leg	Byes	26				
	TOTALS	1008	99	10.18	4		161	19	12	357.1	44	86	1234	14.35	3	2	0

Under 10 Ponting.

This was the first season that the team played together, and the first season of cricket for many of the boys. They improved immensely, from no wins prior to Christmas to a winning streak in 2007 - including defeating Lindfield Ponting, the team that went on to win the U10 Champion Trophy, and winning the Finals of the Plate Trophy.

Awards:

Most Improved: Aron Donelly
Spirit of Cricket: James Armstrong
Best Batsman, Bowler, Fielder: Jack Musgrave

Lisa Barker

	Long Cove II40			Battin Summa	•			Field	0		Bowling Summary					ket Ke umma	
	Lane Cove U10			Summa	aıy I			Summ	iary		I	Summ	aı y	Δ		umma	у
	Ponting		No. of Outs	Average	6's	Max Score	No. of Innings	Catches (not Wkt Kpr)	Run Outs	0	М	W	R	Ave Runs per Wkt	С	S	В
1	Armstong, James	54	15	3.60	0	23	15	1	4	31	3	2	91	45.50	0	0	0
2	Boyle, Lachlan	32	11	2.91	0	11	11	0	0	23	0	3	122	40.67	0	0	0
3	Donelly, Aron	89	8	11.13	0	26	15	0	1	30	3	3	148	49.33	0	0	0
4	Du Maurier, Alec	83	9	9.22	0	15	13	1	2	27	4	5	139	27.80	0	0	0
5	Falk, Brendan	8	5	1.60	0	8	6	0	1	13	1	2	51	25.50	1	0	0
6	Fong, Dominic	49	9	5.44	0	11	14	0	1	27	3	2	114	57.00	0	0	0
7	Friedland, Mark	26	9	2.89	0	8	12	0	1	27	0	2	112	56.00	0	0	0
8	Jensen, Ryan	44	8	5.50	0	14	10	0	0	19	1	6	98	16.33	0	0	0
9	Kongats, Christian	4	4	1.00	0	4	5	0	0	10	0	0	86	-	0	0	0
10	Mackay, Hugh	13	5	2.60	0	11	7	0	1	15	0	2	82	41.00	0	0	0
11	Rothwell, Jeremy	3	1	3.00	0	3	1	0	0	3	1	1	5	5.00	0	0	0
12	San-Miguel, Louis	52	9	5.78	0	23	13	0	1	26	0	1	120	120.00	0	0	0
13	Musgrave, Jack	178	11	16.18	2	26	15	6	2	39	10	16	56	3.50	0	0	0
14	Rovers, Lachlan	119	11	10.82	0	20	15	0	0	31	4	4	74	18.50	0	0	0
15	Fergus McKenna	36	2	18.00	0	19	3	1	1	6	2	2	8	4.00	0	0	0
	Sundries	445								Rve	s & Leg	Bves	104				
	Wickets	117								2,0	Log		'0'				
	TOTALS	1235	117	10.56	2		155	9	15	327	32	51	1410	27.65	1	0	0

				Battin	-			Field	•		Bowling Summary						eper
La	Lane Cove U11 Lee		No. of Outs	Summa Average	6's	Max Score	No. of Innings	Summ Catches (not Wkt Kpr)	Run Outs	0	M	W	R	Ave Runs per Wkt	С	umma S	В
1	Geordie Bremner	133	9	14.78	0	30	12	1	2	34	6	12	93	7.75	1	1	0
2	Alex Vaughan	134	2	67.00	0	33	7	2	3	20	2	5	67	13.40	0	0	0
3	Adam Newport	75	10	7.50	0	26	11	1	2	32	1	6	143	23.83	0	0	0
4	Kiran Dindayal	63	10	6.30	0	29	11	0	0	26.5	0	3	102	34.00	0	0	0
5	Kieran Crayn	37	11	3.36	0	10	11	0	0	23	1	2	87	43.50	2	0	0
6	Christian Grantham	52	5	10.40	0	13	10	0	1	25	1	2	99	49.50	0	0	0
7	Chris Hammett	35	8	4.38	0	10	10	3	2	27	1	5	117	23.40	0	0	0
8	Zackary Tatham	2	4	0.50	0	2	7	0	0	3	0	0	24	-	0	0	0
9	Patrick Sparks	11	7	1.57	0	4	10	0	0	19	0	1	137	137.00	0	0	0
10	Tim Purchas	5	5	1.00	0	2	8	0	0	19.3	0	2	97	48.50	0	0	0
11	Oscar Fawkes	5	8	0.63	0	2	10	0	2	16	0	1	130	130.00	0	0	0
12	Endak Hudson	53	8	6.63	0	22	9	1	1	23.4	1	6	102	17.00	0	0	0
	Sundries	275	-							Byes	& Leg	Byes	106				
	Wickets	87		T	1	I			1							T	
	TOTALS	880	87	10.11	0		116	8	13	268.2	13	45	1304	28.98	3	1	0

	_			Battin	_			Field	•	Bowling						Wicket Keeper Summary		
l i	ane Cove U11		1	Summa	ary	T	T	Summ	nary		ı	Summ	ary		S	umma	ry	
	Ponting		No. of Outs	Average	6's	Max Score	No. of Innings	Catches (not Wkt Kpr)	Run Outs	0	М	W	R	Ave Runs per Wkt	С	S	В	
1	R Blanch	24	5	4.80	0	4	11	2	0	25	1	4	94	23.50	0	0	0	
2	X. Costa	40	5	8.00	0	12	7	2	0	19	0	2	89	44.50	0	0	0	
3	A. Quail	62	10	6.20	0	28	12	1	0	24	0	3	158	52.67	2	0	0	
4	K Warren	132	8	16.50	0	31	11	6	0	32	3	5	109	21.80	0	0	0	
5	J Rothwell	69	9	7.67	0	28	11	2	0	31	1	8	122	15.25	0	0	0	
6	S Jensen	129	7	18.43	0	30	10	1	0	32	1	9	114	12.67	0	0	0	
7	S. King	65	7	9.29	0	15	12	2	0	36	1	8	155	19.38	0	0	0	
8	L. Morris	41	12	3.42	0	17	12	1	0	41	1	5	182	36.40	0	0	0	
9	A parker	33	10	3.30	0	12	11	1	0	21	0	0	142	-	0	0	0	
10	T Quirk	113	10	11.30	0	17	12	4	1	34	5	3	102	34.00	1	2	0	
11	J Snellgrove	63	5	12.60	0	17	9	1	0	24	1	3	105	35.00	0	0	0	
12	M fredericks	53	10	5.30	0	22	10	0	0	14	0	1	68	68.00	0	0	0	
13	A Quirk	0	1	0.00	0	0	1	0	0	3	0	0	11	-	0	0	0	
14	A Bennes	3	5	0.60	0	1	8	1	0	14	0	1	100	100.00	0	0	0	
	Sundries Wickets									Вуе	s & Leg	Byes	281					
	TOTAL	.S 1229	104	11.82	0		137	24	1	350	14	52	1832	35.23	3	2	0	

				Battin	•			Field	•		Bowling Summary						eper
1	ane Cove U12		1	Summa	ary	1		Summ	nary		ı	Summ	ary		5	umma	ry
	Clarke		No. of Outs	Average	6's	Max Score	No. of Innings	Catches (not Wkt Kpr)	Run Outs	0	М	W	R	Ave Runs per Wkt	С	S	В
1	J Nelson	262	12	21.83	0	43	14	7	1	47	4	8	198	24.75	0	0	0
2	N Holgate	105	11	9.55	0	24	11	1	0	28	2	4	119	29.75	0	0	0
3	J Ephraums	179	6	29.83	0	43	11	5	0	30	2	4	115	28.75	0	0	0
4	C Spratt	140	12	11.67	1	28	13	3	1	34	3	9	166	18.44	0	0	0
5	L McElduff	263	7	37.57	0	40	14	2	1	21	1	6	118	19.67	3	0	0
6	L Criniti	119	7	17.00	1	39	11	1	0	20	0	4	138	34.50	0	0	0
7	H Smithers	312	8	39.00	1	42	12	1	2	27	1	6	155	25.83	0	0	0
8	B Gregory	18	4	4.50	0	14	5	1	0	14	0	3	71	23.67	0	0	0
9	P Smith	4	5	0.80	0	4	6	0	0	27	0	3	171	57.00	0	0	0
10	S Knight	26	6	4.33	0	8	8	2	0	25	0	8	149	18.63	0	0	0
11	T Vandersee	107	8	13.38	0	43	10	2	1	22	1	1	132	132.00	0	0	0
12	J Ryan	44	7	6.29	2	14	10	2	0	27	0	7	154	22.00	0	0	0
13	N Middleton	27	5	5.40	0	18	6	3	0	24	1	3	119	39.67	0	0	0
14	N Maunsell	118	7	16.86	0	41	10	7	2	28	0	6	165	27.50	0	0	0
	Sundries	426								F	- 0 ! -	D	400				
	Wickets	105			1	1			1	Вуе	s & Leg	Byes	126			П	
	TOTALS	2150	105	20.48	5		141	37	8	374	15	72	2096	29.11	3	0	0

Under 12 Lee

The 2006-07 season was a good all round season for Lane Cove Lee, however their position on the table did not reflect the team commitment and focus that was shown throughout the season. The team had many new players, and with coaching by Derek Borg quickly established a good team spirit which was maintained throughout the season. The season finished on a high note, with two good wins as a result of some great fielding and batting performances from all the team.

Awards:

Spirit of Cricket: Thomas Ilchef Most Improved: Ashley Rootsey

Fielding: Duncan Robertson (9 catches, not wicket keeper)

Bowling: Michael O'Brien (12 wickets at 12.58)
Batting: Lachlan Borg (313 runs at 39.13)

Quentin Robertson



Lane Cove U12 Lee

Under 13/14's Reports:

Under 13 Bradman

Lane Cove U13 Bradman swept all before them in U13/14 Division 2 and were promoted to Division 1 mid-season. Found Division 1 against bigger 14 year old teams tough going, where we were a bit short on wickets – but still won 10, lost 4 plus the semi final and came 3rd in Division 1, which was fantastic.

The club awards were:

Best Batsman – Max Heard, with his Trumper match scored 492 at 82.0, the highest aggregate in Div 1 and Div 2, including 100 no.

Most Improved – Oliver Thomas Spirit of Cricket (the Club President's Award) – Tim Stiff Best Fieldsman – James Phillips

Valuable contributions were made by all players throughout the season. The parental involvement was great, thanks to our umpires, scorers and drinks people – we had more accredited umpires than any team and the best spectator turnout.

Coaches – Peter Best, Paul Cheok

Karl Mezgailis



Lane Cove U13 Bradman

				Battin Summa	_			Fieldi Summ	•		Bowling Summary						eper
	Lane Cove U13 Bradman	Total Runs	No. of Outs	Average	6's	Max Score	No. of Innings	Catches (not Wkt Kpr)	Run Outs	0	M	W	R	Ave Runs per Wkt	С	umma S	В
1	BEST Christopher	82	7	11.71	0	51	8	3	3	33	2	5	114	22.80	0	0	0
2	BOURKE Tom	277	9	30.78	0	58	12	5	0	35	1	13	160	12.31	0	0	0
3	CHEOK Jamie	261	4	65.25	0	50	9	2	0	30	2	9	155	17.22	0	0	0
4	CISTULLI James	139	7	19.86	0	49	7	3	0	22	3	3	114	38.00	0	0	0
5	CUNNINGHAM Ben	86	6	14.33	0	25	7	3	1	17	1	2	79	39.50	0	0	0
6	EDWARDS Matthew	45	6	7.50	0	25	0	2	1	32	4	7	138	19.71	0	0	0
7	EDWARDS Sam	84	8	10.50	0	15	9	1	0	29	3	5	98	19.60	0	0	0
8	HEARD Max	394	6	65.67	1	100	10	0	2	15	4	8	72	9.00	5	0	0
9	JONES Jack	2	1	2.00	0	2	2	1	0	4	0	1	19	19.00	0	0	0
10	JUST Stewart	96	7	13.71	2	50	10	4	0	20	0	2	157	78.50	3	1	0
11	KUYUCAK Deniz	15	5	3.00	0	6	7	2	0	19	0	4	154	38.50	0	0	0
12	MEZGAILIS Hugo	238	7	34.00	2	51	11	1	0	43	6	8	158	19.75	0	0	0
13	MUSUMECI Adrian	95	5	19.00	1	43	7	0	0	20	0	4	125	31.25	0	1	0
14	PHILLIPS James	236	9	26.22	0	51	13	4	1	43	1	8	219	27.38	0	0	0
15	SALTER Zac	0	0	0.00	0	0	0	0	0	0	0	0	0	-	0	0	0
16	STIFF Tim	12	7	1.71	0	4	7	0	1	24	0	4	172	43.00	0	0	0
17	THOMAS Oliver	32	8	4.00	0	13	8	2	2	21	1	5	105	21.00	0	0	0
18	BORG Lachlan	55	0	55.00	4	55	1	0	0	0	0	0	0	-	0	0	0

Under 13/14's Reports:

Under 13 Trumper

The Lane Cove Under 13 Trumpers had a mixed year, being a little out of their depth in the top division of the Under 13/14 competition, but having more success after they moved to second division. Given that half the team was eligible to play Under 12s, it was a pretty fair effort. Everyone had at least one game when they did something spectacular, and all improved over the season. The season's stats are on the following two pages.

As usual, the contribution of the parents meant all the necessary jobs were filled and the boys were encouraged to just the right extent from the sideline, which made the coach's job much easier. In particular, manager Kate Price did a great job and kept everything running very smoothly. The highlights of the season were the annual game against Summer Hill, and the parents versus kids game played at Kingsford Smith Oval, the curtain raiser to the Over-40 local derby between the two Lane Cove teams. This game was full of great moments, including kids bowling to their grandparents, fathers dismissing their sons, mothers throwing down the wicket from side on and the BBQ threatening to burn to the ground. Thanks to John Lloyd for organising the ground for us.

The move to high school threatens to disrupt the team next year, but we are hoping to have most of the boys back to take on the Under 13/14 competition again in a more competitive fashion.

Tim Driscoll



Lane Cove U13 Trumper

	Lane Cove U13			Battin Summa	•			Fieldi Summ	O				Vicket Keeper Summary				
	Lane Cove U13 Trumper	Total Runs	No. of Outs	Average	6's	Max Score	No. of Innings	Catches (not Wkt Kpr)	Run Outs	0	M	Summa	R	Ave Runs per Wkt	С	S	В
1	Benness, Hugo	67	10	6.70	0	25	10	2	2	22.1	0	4	129	32.25	0	0	0
2	Bremner, Tom	158	13	12.15	0	38	14	4	5	29	2	8	159	19.88	0	0	0
3	Driscoll, Thomas	125	9	13.89	0	38	11	4	2	33	2	2	183	91.50	0	0	0
4	Flanagan, William	111	10	11.10	0	22	12	0	1	22.4	2	6	82	13.67	0	0	0
5	Howard, Jack	70	9	7.78	0	30	10	3	0	20	5	5	80	16.00	2	0	0
6	McGrath, Jack	233	7	33.29	0	52	13	4	0	22	1	3	139	46.33	2	0	0
7	Montanaro, Tim	18	10	1.80	0	3	11	1	2	34	1	6	163	27.17	0	0	0
8	Morgan, Sam	24	7	3.43	0	7	11	3	0	35	1	4	236	59.00	0	0	0
9	Morris, Callum	179	10	17.90	0	54	13	2	3	30	3	8	108	13.50	1	1	0
10	Price, Caspar	89	10	8.90	0	28	12	2	0	44.1	5	8	196	24.50	0	0	0
11	Riley, Liam	74	11	6.73	0	16	12	5	2	28	1	4	139	34.75	0	0	0
12	Rosenbaum, Yoni	56	8	7.00	0	21	11	3	2	31	1	4	188	47.00	0	0	0
13	Westacott, Max	29	4	7.25	0	17	6	2	3	23	3	6	81	13.50	0	0	0
14	Wilson, Sean	290	12	24.17	0	50	14	2	3	30	5	6	135	22.50	1	0	0
15	Bremner, G	12	0	12.00	0	12	1	0	0	7	0	2	38	19.00	0	0	0
16	Hird, Max	98	0	98.00	0	98	1	0	0	0	0	0	0	-	0	0	0
17	Musemuci, A	9	1	9.00	0	9	1	0	0	2	0	1	15	15.00	0	0	0